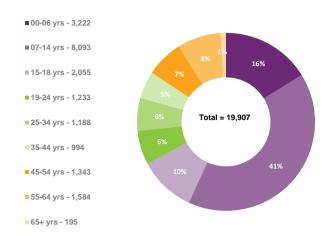


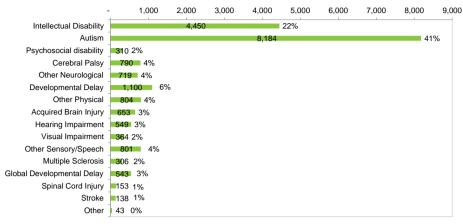
SA Public Dashboard 30 September 2018

1. Participant characteristics

1.1 Age profile of active participants with an approved plan (no. of

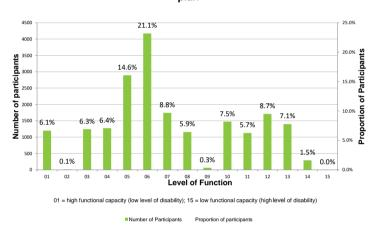


1.2 Primary disability of active participants with an approved plan

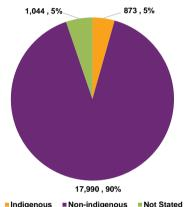


■ Number of participants Proportion of participants

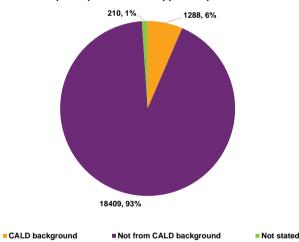
1.3 The level of function of active participants with an approved plan



1.4 Indigenous status of active participants with an approved plan

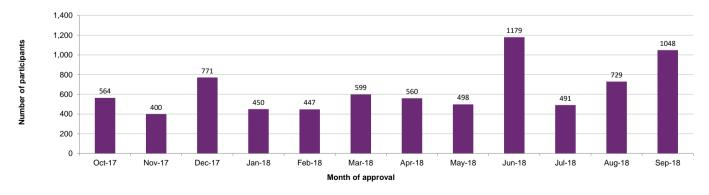


1.5 Culturally and Linguistically Diverse (CALD) status of active participants with an approved plan



2. Plan approvals

2.1 Month of initial plan approval



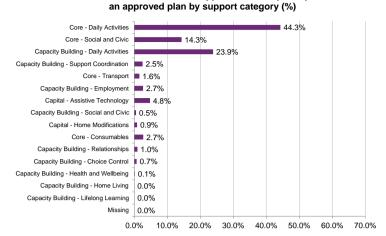


Tidis

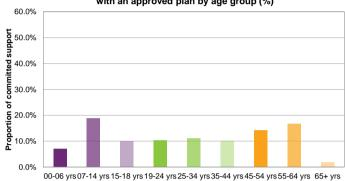
3. Total annualised committed support - most recent approved plans

\$0.8bn is included in the current plans of the 19,907 active participants.

3.1 Total annualised committed support for active participants with

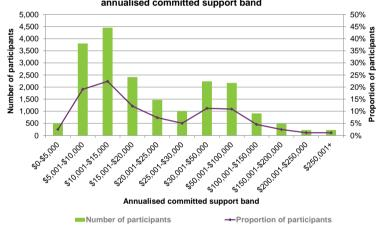


3.3 Total annualised committed support for active participants with an approved plan by age group (%)

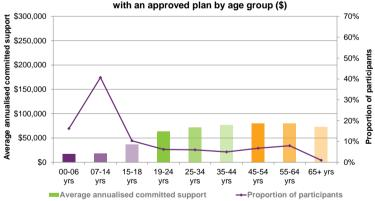


4. Average annualised committed support - most recent approved plans

4.1 Distribution of active participants with an approved plan by annualised committed support band

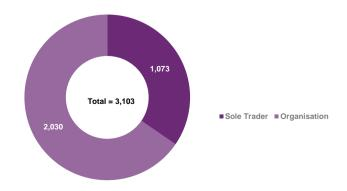


4.3 Average annualised committed support for active participants

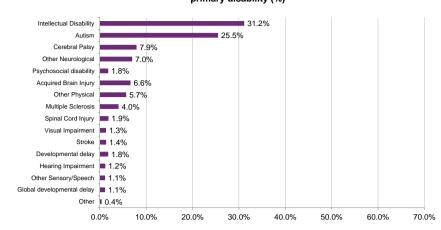


5. Providers

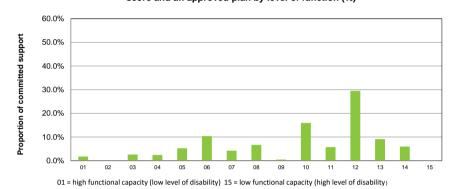
5.1 Registered providers as at 30 September 2018 by entity type



3.2 Total annualised committed support for active participants with an approved plan by primary disability (%)

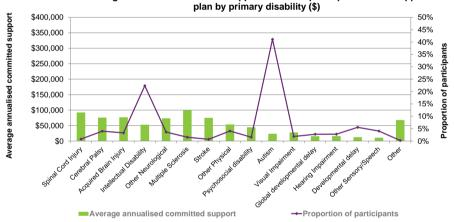


3.4 Total annualised committed support for active participants with an function score and an approved plan by level of function (%)

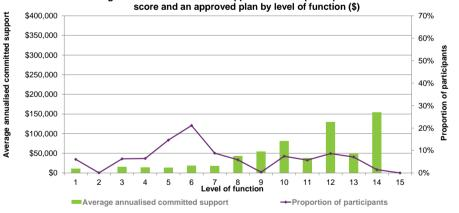


Level of Function

4.2 Average annualised committed support for active participants with an approved



4.4 Average annualised committed support for active participants with a function



01 = high functional capacity (low level of disability); 15 = low functional capacity (high level of disability);

Table 5.2 Registered providers as at 30 September 2018 by registration group

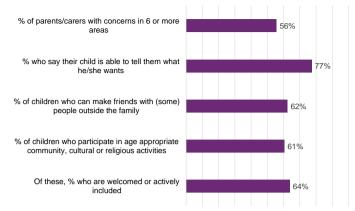
egistration Group	# Providers Registration Group		# Providers
Therapeutic Supports	1,303	Personal Activities High	376
Household Tasks	811	Community Nursing Care	281
Assist-Travel/Transport	607	Plan Management	364
Early Childhood Supports	686	Assistive Equip-Recreation	390
Innov Community Participation	549	Comms & Info Equipment	322
Assist Prod-Pers Care/Safety	675	Daily Tasks/Shared Living	335
Home Modification	365	Custom Prosthetics	224
Personal Mobility Equipment	493	Interpret/Translate	182
Participate Community	495	Specialised Disability Accommodation	207
Ex Phys Pers Training	270	Assist Access/Maintain Employ	229
Development-Life Skills	475	Specialised Driver Training	89
Accommodation/Tenancy	372	Vision Equipment	140
Assistive Prod-Household Task	409	Hearing Equipment	135
Assist-Life Stage, Transition	437	Vehicle modifications	89
Assist Personal Activities	429	Spec Support Employ	65
Support Coordination	453	Specialised Hearing Services	23
Behaviour Support	420	Hearing Services	9
Group/Centre Activities	387	Assistance Animals	7



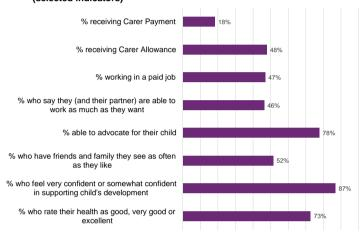
Baseline measures are collected on participants from the short-form outcomes framework (SFOF) questionnaires during the transition period. Active participants with an initial plan approved during the period 1 July 2016 to 30 September 2018

Age group: birth to end of age 6

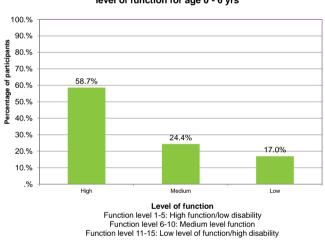
6.1 Participants 0 to before school



6.3 Family/carers of participants 0 to 14 (selected indicators)

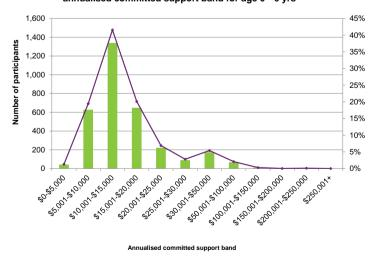


6.5 Distribution of active participants with an approved plan by level of function for age 0 - 6 yrs



Support package

6.7 Distribution of active participants with an approved plan by annualised committed support band for age 0 - 6 yrs



Number of participants

--Proportion of participants

6.2 Description of key participant outcome domains

Outcome statements for children aged 0-6 years (or school entry):

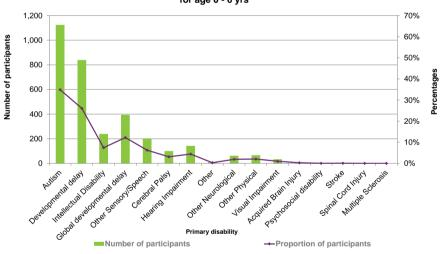
- Children gain functional, developmental and coping skills that are appropriate to their ability and circumstances / specialist services
- 2. Children show evidence of self-determination in their everyday lives
- Children participate meaningfully in family life
- Children participate meaningfully in community

6.4 Description of key carer outcome domains

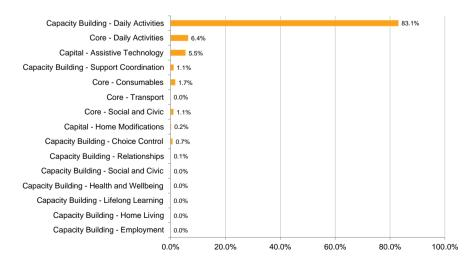
Outcome statements for families / carers of children with disability aged 0-6 years:

- 1. Families know their rights and advocate effectively for their children
- 2. Families feel supported
- Families are able to gain access to desired services, programs, and activities in their community
 Families help their children develop and learn
- 5. Families enjoy health and wellbeing

6.6 Distribution of active participants with an approved plan by primary disability for age 0 - 6 yrs



6.8 Total annualised committed support for active participants with an approved plan by support category for age 0-6 yrs

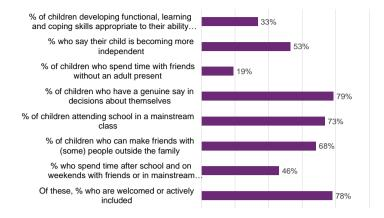




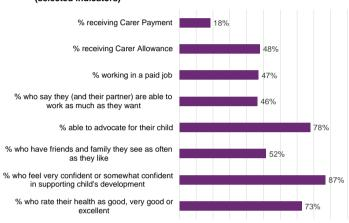
SA Public Dashboard

Age group: age 7 to end of age 14

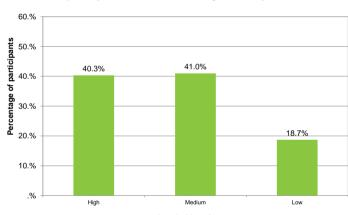
6.9 Participants starting school age 7 to 14



6.11 Family/carers of participants starting school age 0 to 14 (selected indicators)

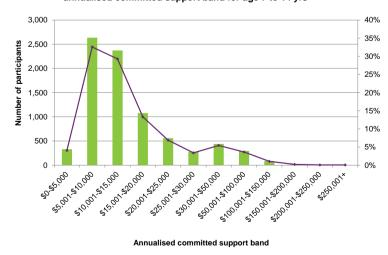


6.13 Distribution of active participants with an approved plan by level of function for age 7 to 14 yrs



Level of function
Function level 1-5: High function/low disability
Function level 6-10: Medium level function Function level 11-15: Low level of function/high disability

6.15 Distribution of active participants with an approved plan by annualised committed support band for age 7 to 14 yrs



Number of participants

→ Proportion of participants

6.10 Description of key participant outcome domains

30 September 2018

Outcome statements for children aged 7 (or school entry) - 14 years:

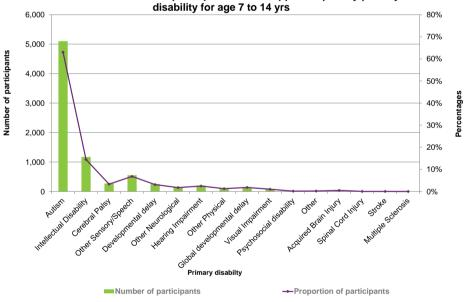
- Children gain functional, developmental and coping skills that are appropriate to their ability and circumstances / specialist services
- Children show evidence of self-determination in their everyday lives
- 3. Children participate meaningfully in family life
- 4. Children participate meaningfully in community

6.12 Description of key carer outcome domains

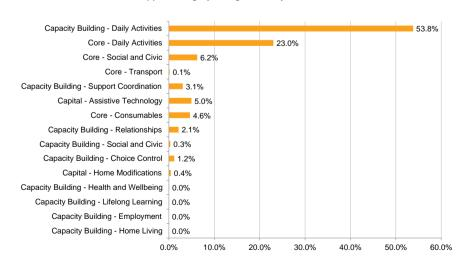
Outcome statements for families / carers of children with disability aged 7-14 years:

- 1. Families know their rights and advocate effectively for their children
- Families feel supported
- Families are able to gain access to desired services, programs, and activities in their community
- Families help their children develop and learn
- Families enjoy health and wellbeing

6.14 Distribution of active participants with an approved plan by primary



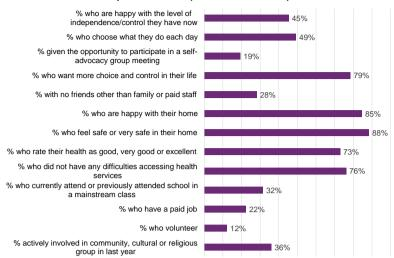
6.16 Total annualised committed support for active participants with an approved plan by support category for age 7 to 14 yrs



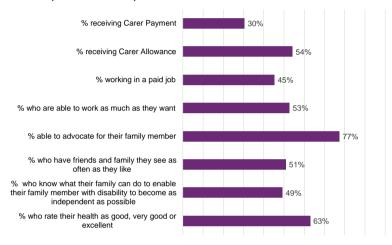


Age group: age 15 to age 24

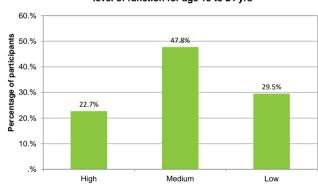
6.17 Participants 15 to 24 (selected indicators)



6.19 Family/carers of participants 15 to 24 (selected indicators)



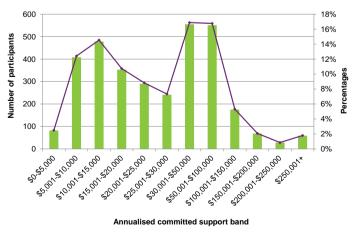
6.21 Distribution of active participants with an approved plan by level of function for age 15 to 24 yrs



Level of function
Function level 1-5: High function/low disability
Function level 6-10: Medium level function
Function level 11-15: Low level of function/high disability

Support package

6.23 Distribution of active participants with an approved plan by annualised committed support band for age 15 to 24 yrs



Number of participants

→ Proportion of participants

6.18 Description of key participant outcome domains

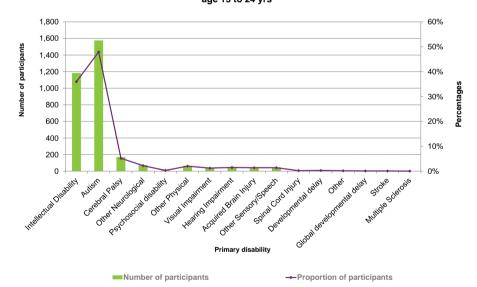


6.20 Description of key carer outcome domains

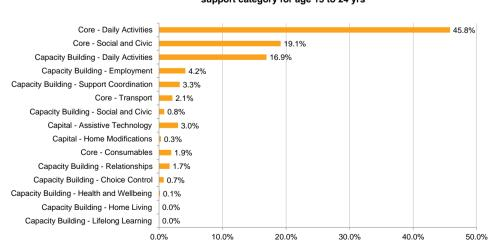
Outcome statements for families / carers of participants aged 15-24 years:

- Families know their rights and advocate effectively for their young person with disability
 Families have the support they need to care
- 3. Families are able to gain access to desired services, programs, and activities in their
- 4. Families help their young person become independent
- 5. Families enjoy health and wellbeing

6.22 Distribution of active participants with an approved plan by primary disability for age 15 to 24 yrs



6.24 Total annualised committed support for active participants with an approved plan by support category for age 15 to 24 yrs

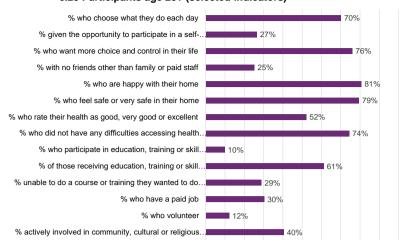




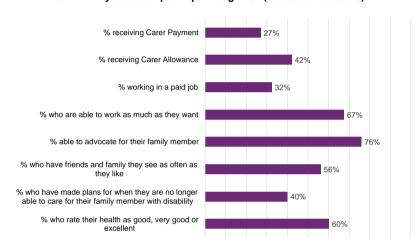


Age group: age 25+

6.25 Participants age 25+ (selected indicators)

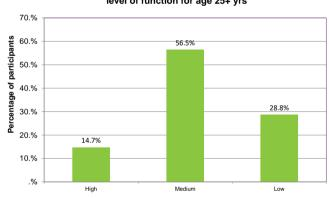


6.27 Family/carers of participants age 25+ (selected indicators)



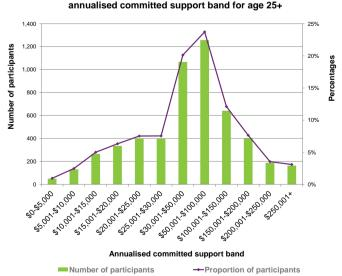
Participant characteristics

6.29 Distribution of active participants with an approved plan by level of function for age 25+ yrs



Level of function
Function level 1-5: High function/low disability
Function level 6-10: Medium level function Function level 11-15: Low level of function/high disability

6.31 Distribution of active participants with an approved plan by



6.26 Description of key participant outcome domains

30 September 2018

The adult framework consists of 8 participant

- 1. Choice and control
- 2. Daily activities 3. Relationships

- 5. Health and wellbeing
- 6. Lifelong learning
- 7. Work 8. Social, community and civic participation

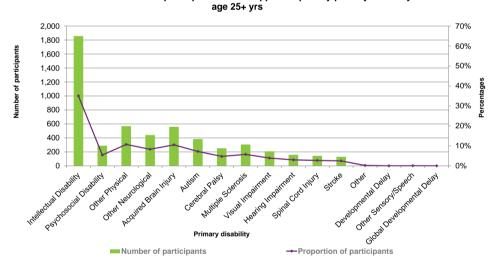
6.28 Description of key carer outcome domains

The adult framework consists of 5 family / carer

- 1. Families know their rights and advocate
- effectively for their family member with disability

 2. Families have the support they need to care 3. Families are able to gain access to desired
- services, programs, and activities in their community
- 4. Families have succession plans 5. Families enjoy health and wellbeing

6.30 Distribution of active participants with an approved plan by primary disability for



6.32 Total annualised committed support for active participants with an approved plan by support category for age 25+

