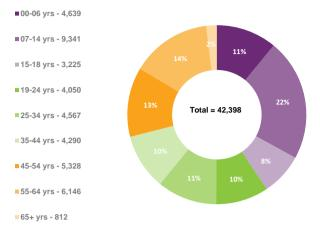
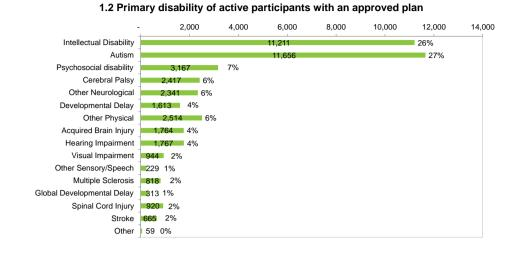


31 March 2019

1. Participant characteristics

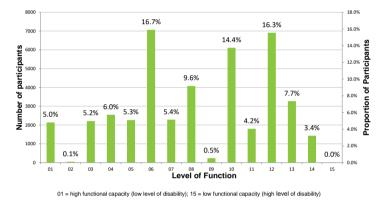






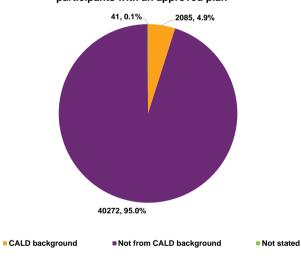
Number of participants Proportion of participants

1.3 The level of function of active participants with an approved plan



Number of Participants Proportion of participants

1.5 Culturally and Linguistically Diverse (CALD) status of active participants with an approved plan

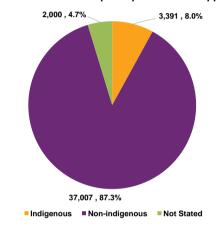


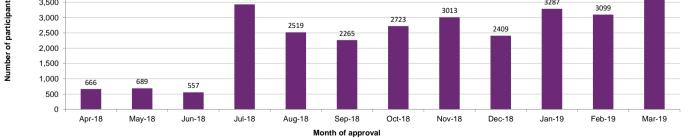
2. Plan approvals

2.1 Month of initial plan approval

	4,500			
	4,000			3815
s	2 500	3433	2207	

1.4 Indigenous status of active participants with an approved plan



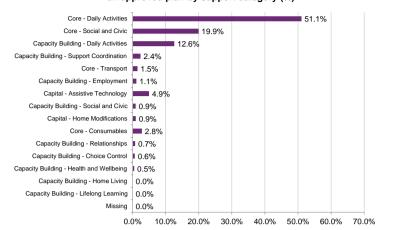




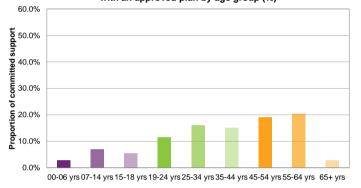
3. Total annualised committed support - most recent approved plans



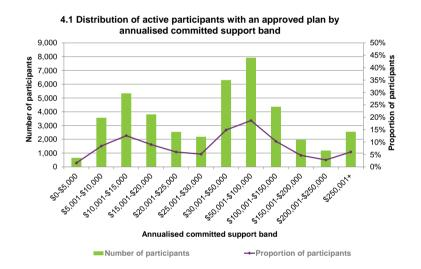
3.1 Total annualised committed support for active participants with an approved plan by support category (%)



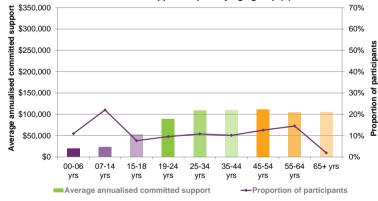
3.3 Total annualised committed support for active participants with an approved plan by age group (%)



4. Average annualised committed support - most recent approved plans

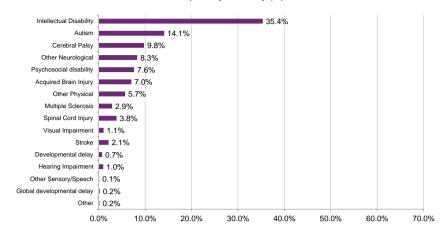


4.3 Average annualised committed support for active participants with an approved plan by age group (\$)

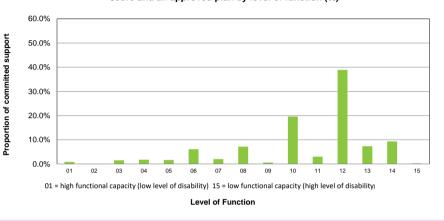


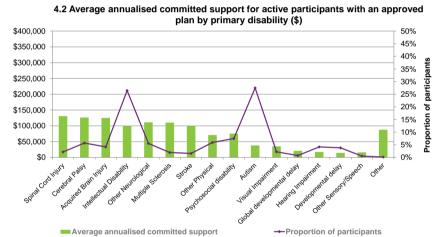
31 March 2019

3.2 Total annualised committed support for active participants with an approved plan by primary disability (%)



3.4 Total annualised committed support for active participants with a function score and an approved plan by level of function (%)





Average annualised committed support

nitted suppor

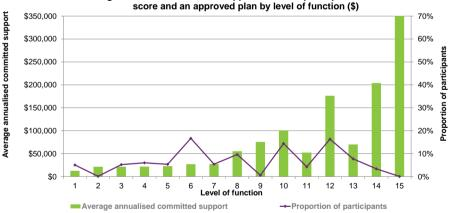
comn

ualised

annu

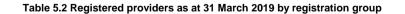
Average

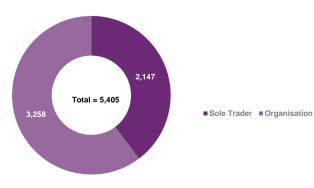
4.4 Average annualised committed support for active participants with a function



01 = high functional capacity (low level of disability); 15 = low functional capacity (high level of disability

5.1 Registered providers as at 31 March 2019 by entity type





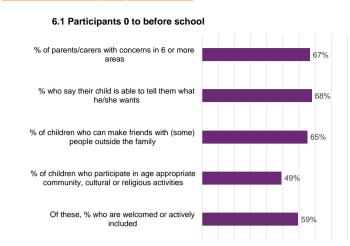
Registration Group	# Providers Registration Group		# Providers	
Therapeutic Supports	1,835	Community Nursing Care	358	
Household Tasks	1,422	Personal Activities High	357	
Assist-Travel/Transport	1,028	Assistive Equip-Recreation	594	
Innov Community Participation	921	Plan Management	326	
Early Childhood Supports	974	Comms & Info Equipment	449	
Assist Prod-Pers Care/Safety	1,010	Daily Tasks/Shared Living	359	
Home Modification	709	Custom Prosthetics	289	
Personal Mobility Equipment	721	Interpret/Translate	133	
Participate Community	513	Specialised Disability Accommodation	n 261	
Ex Phys Pers Training	672	Assist Access/Maintain Employ	68	
Accommodation/Tenancy	568	Specialised Driver Training	110	
Assistive Prod-Household Task	641	Vision Equipment	181	
Development-Life Skills	462	Hearing Equipment	129	
Assist-Life Stage, Transition	530	Vehicle modifications	112	
Assist Personal Activities	472	Spec Support Employ	27	
Support Coordination	622	Specialised Hearing Services	12	
Behaviour Support	732	Hearing Services	5	
Group/Centre Activities	370	Assistance Animals	3	



6. Participants and carers outcomes and support packages by participant age group

Baseline measures (i.e. on scheme entry) are collected on participants from the short-form outcomes framework (SFOF) questionnaires during the transition period. Active participants with an initial plan approved during the period 1 July 2016 to 31 March 2019 are included.

Age group: birth to end of age 6

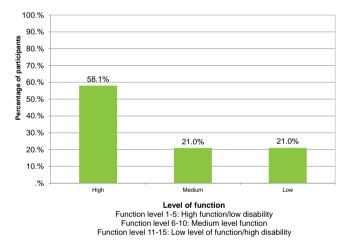


Baseline outcomes - family

6.3 Family/carers of participants 0 to 14 (selected indicators) % receiving Carer Payment % receiving Carer Allowance % working in a paid job % who say they (and their partner) are able to work as much as they want % able to advocate for their child % who have friends and family they see as often as they like % who feel very confident or somewhat confident in supporting child's development % who rate their health as good, very good or excellent

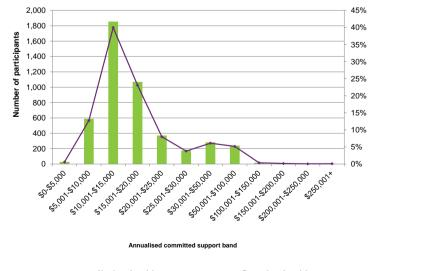
Participant characteristics

6.5 Distribution of active participants with an approved plan by level of function for age 0 - 6 yrs



Support packages

6.7 Distribution of active participants with an approved plan by annualised committed support band for age 0 - 6 yrs



6.2 Description of key participant outcome domains

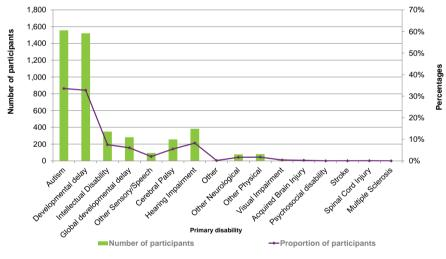
Outcome statements for children aged 0-6 years (or school entry):

- 1. Children gain functional, developmental and coping skills that are appropriate to their ability and circumstances / specialist services
- Children show evidence of self-determination in their everyday lives
 Children participate meaningfully in family life
- Children participate meaningfully in family life
 Children participate meaningfully in community life

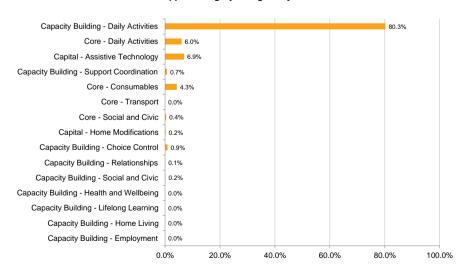
6.4 Description of key carer outcome domains

- Outcome statements for families / carers of children with disability aged 0-6 years:
- 1. Families know their rights and advocate effectively for their children
- 2. Families feel supported
- Families are able to gain access to desired services, programs, and activities in their community
 Families help their children develop and learn
- 5. Families enjoy health and wellbeing

6.6 Distribution of active participants with an approved plan by primary disability for age 0 - 6 yrs



6.8 Total annualised committed support for active participants with an approved plan by support category for age 0-6 yrs



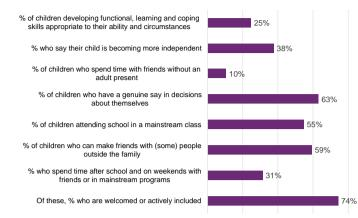
Number of participants -- Proportion of participants

ndis

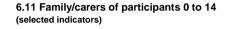
6. Participants and carers outcomes and support packages by participant age group

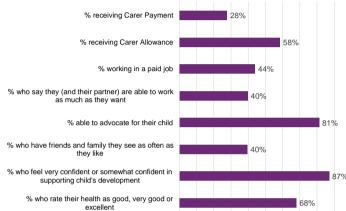
Age group: age 7 to end of age 14





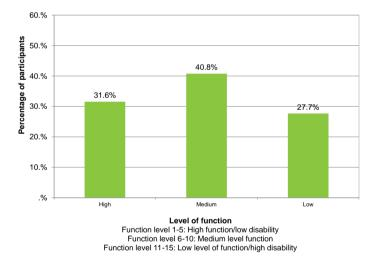
Baseline outcomes - family





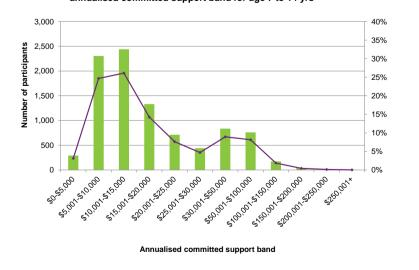
Participant characteristics

6.13 Distribution of active participants with an approved plan by level of function for age 7 to 14 yrs



Support packages

6.15 Distribution of active participants with an approved plan by annualised committed support band for age 7 to 14 yrs



6.10 Description of key participant outcome domains

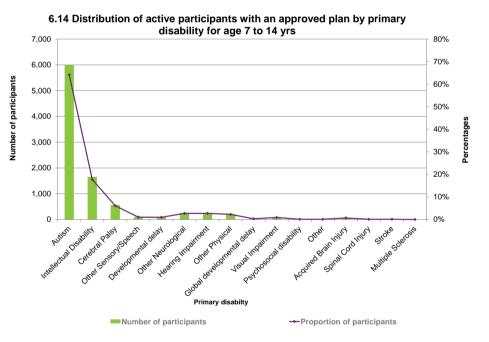
Outcome statements for children aged 7 (or school entry) - 14 years:

- 1. Children gain functional, developmental and coping skills that are appropriate to their ability and circumstances / specialist services
- 2. Children show evidence of self-determination in their everyday lives
- 3. Children participate meaningfully in family life
- 4. Children participate meaningfully in community life

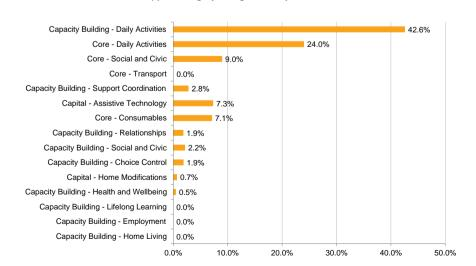
6.12 Description of key carer outcome domains

Outcome statements for families / carers of children with disability aged 7-14 years:

- 1. Families know their rights and advocate effectively for their children
- Families feel supported
 Families are able to gain access to desired
- ramines are able to gain access to desired services, programs, and activities in their community
 Families help their children develop and learn
- Families help their children develop and lea
 Families enjoy health and wellbeing



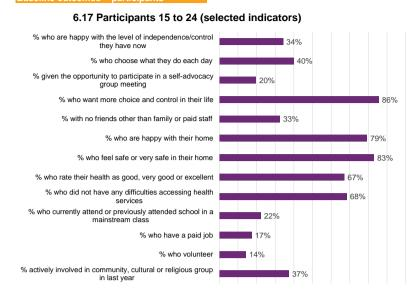
6.16 Total annualised committed support for active participants with an approved plan by support category for age 7 to 14 yrs



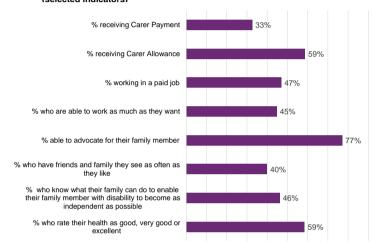
Number of participants -

-Proportion of participants

6. Participants and carers outcomes and support packages by participant age group

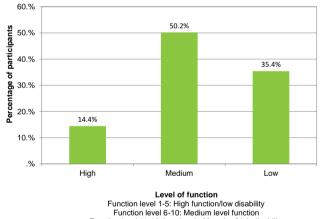


6.19 Family/carers of participants 15 to 24 (selected indicators)



Participant characteristics

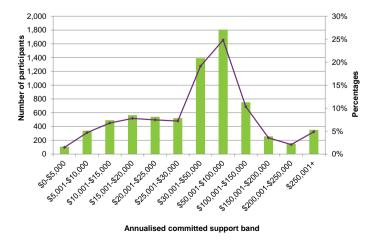
6.21 Distribution of active participants with an approved plan by level of function for age 15 to 24 yrs



Function level 11-15: Low level of function/high disability

Support packages

6.23 Distribution of active participants with an approved plan by annualised committed support band for age 15 to 24 yrs





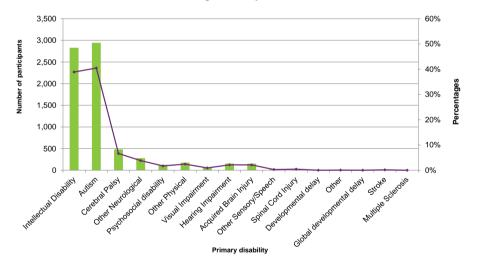


- 4. Home 5. Health and wellbeing
- 6. Lifelong learning
- 7. Work
- 8. Social, community and civic participation

6.20 Description of key carer outcome domains

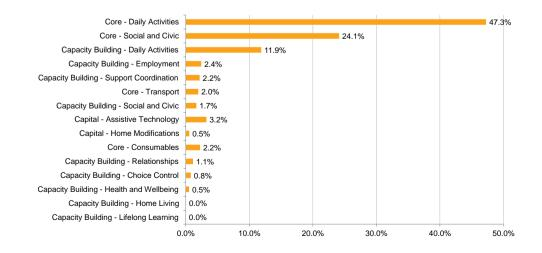
Outcome statements for families / carers of participants aged 15-24 years:

- 1. Families know their rights and advocate effectively for their young person with disability 2. Families have the support they need to care
- 3. Families are able to gain access to desired services, programs, and activities in their
- community 4. Families help their young person become
- independent 5. Families enjoy health and wellbeing



Number of participants -Proportion of participants

6.24 Total annualised committed support for active participants with an approved plan by support category for age 15 to 24 yrs



6.22 Distribution of active participants with an approved plan by primary disability for age 15 to 24 yrs



-Proportion of participants

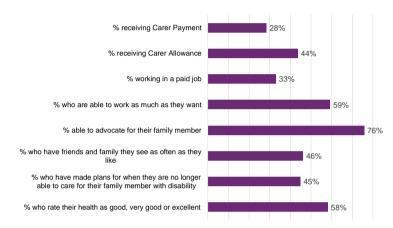


6. Participants and carers outcomes and support packages by participant age group

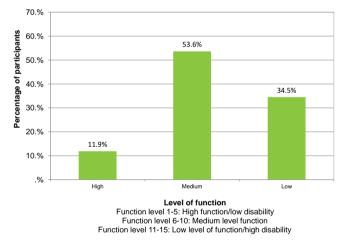
Age group: age 25+



6.27 Family/carers of participants age 25+ (selected indicators)

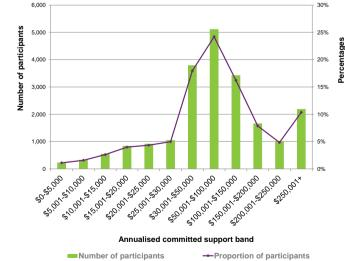


6.29 Distribution of active participants with an approved plan by level of function for age 25+ yrs





6.31 Distribution of active participants with an approved plan by annualised committed support band for age 25+



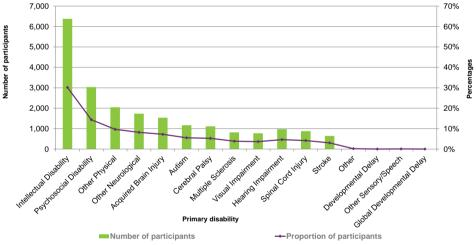
6.26 Description of key participant outcome domains



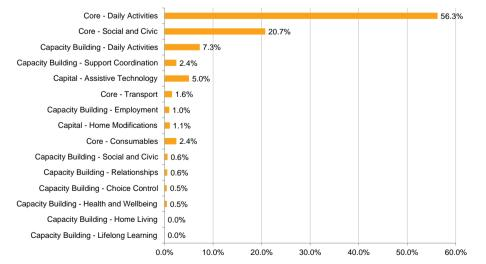
6.28 Description of key carer outcome domains

The adult framework consists of 5 family / carer domains:

- 1. Families know their rights and advocate effectively for their family member with disability
- 2. Families have the support they need to care
- 3. Families are able to gain access to desired
- services, programs, and activities in their
- community
- 4. Families have succession plans 5. Families enjoy health and wellbeing
- age 25+ yrs



6.32 Total annualised committed support for active participants with an approved plan by support category for age 25+



6.30 Distribution of active participants with an approved plan by primary disability for