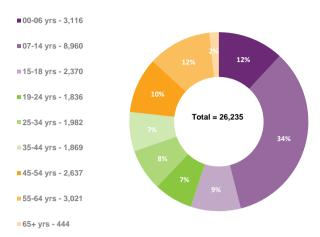


**SA Public Dashboard** 31 March 2019

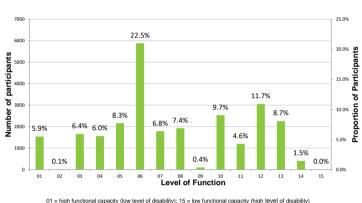
# 1. Participant characteristics

### 1.1 Age profile of active participants with an approved plan (no. of participants)



1.3 The level of function of active participants with an approved

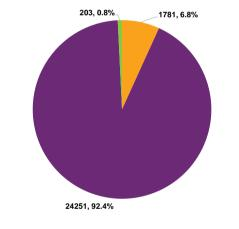
plan



01 = high functional capacity (low level of disability); 15 = low functional capacity (high level of disability)

Number of Participants Proportion of participants

# 1.5 Culturally and Linguistically Diverse (CALD) status of active participants with an approved plan

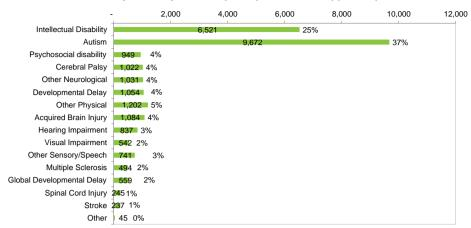


CALD background

■ Not from CALD background

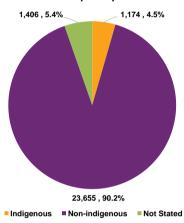
Not stated

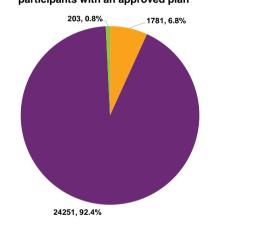
## 1.2 Primary disability of active participants with an approved plan



■ Number of participants Proportion of participants

## 1.4 Indigenous status of active participants with an approved plan





# 2. Plan approvals

Number of participants

# 2.1 Month of initial plan approval

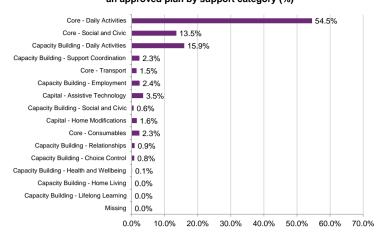




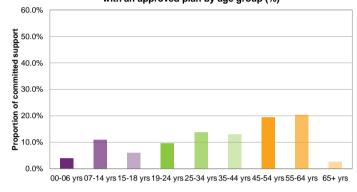
# 3. Total annualised committed support - most recent approved plans

\$1.4bn is included in the current plans of the 26,235 active participants.

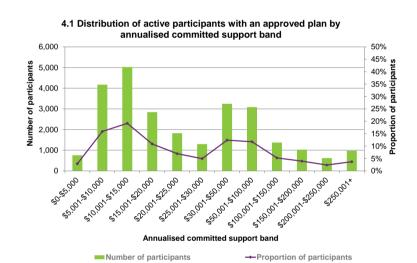
# 3.1 Total annualised committed support for active participants with an approved plan by support category (%)



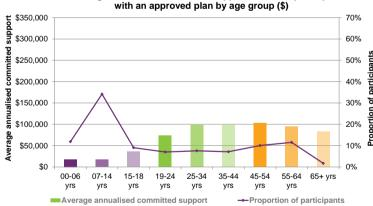
# 3.3 Total annualised committed support for active participants with an approved plan by age group (%)



# 4. Average annualised committed support - most recent approved plans

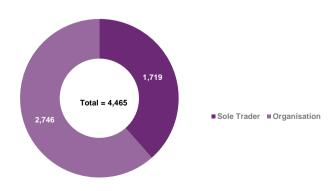


4.3 Average annualised committed support for active participants

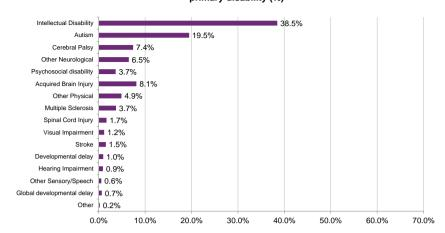


# 5. Providers

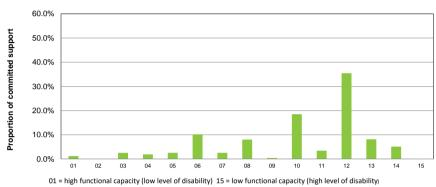
# 5.1 Registered providers as at 31 March 2019 by entity type



# 3.2 Total annualised committed support for active participants with an approved plan by primary disability (%)

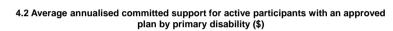


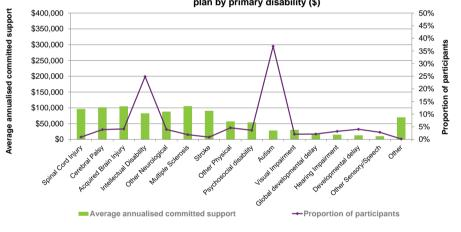
3.4 Total annualised committed support for active participants with a function score and an approved plan by level of function (%)



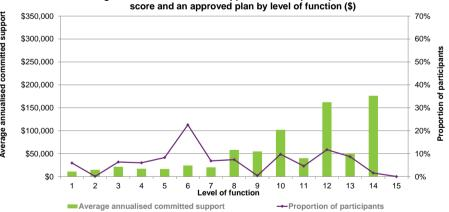
nigh functional capacity (low level of disability) 15 = low functional capacity (nigh level of disability)

Level of Function





4.4 Average annualised committed support for active participants with a function



01 = high functional capacity (low level of disability); 15 = low functional capacity (high level of disability)

Table 5.2 Registered providers as at 31 March 2019 by registration group

egistration Group	# Providers Registration Group		# Providers
Therapeutic Supports	2,173	Community Nursing Care	371
Household Tasks	1,108	Personal Activities High	507
Assist-Travel/Transport	866	Assistive Equip-Recreation	509
Innov Community Participation	728	Plan Management	540
Early Childhood Supports	932	Comms & Info Equipment	430
Assist Prod-Pers Care/Safety	842	Daily Tasks/Shared Living	448
Home Modification	543	Custom Prosthetics	332
Personal Mobility Equipment	671	Interpret/Translate	200
Participate Community	735	Specialised Disability Accommodation	228
Ex Phys Pers Training	456	Assist Access/Maintain Employ	321
Accommodation/Tenancy	484	Specialised Driver Training	130
Assistive Prod-Household Task	539	Vision Equipment	175
Development-Life Skills	677	Hearing Equipment	159
Assist-Life Stage, Transition	633	Vehicle modifications	93
Assist Personal Activities	630	Spec Support Employ	91
Support Coordination	573	Specialised Hearing Services	30
Behaviour Support	472	Hearing Services	10
Group/Centre Activities	543	Assistance Animals	9

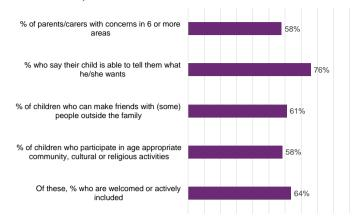


### 6. Participants and carers outcomes and support packages by participant age group

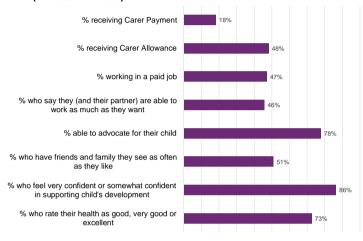
Baseline measures (i.e. on scheme entry) are collected on participants from the short-form outcomes framework (SFOF) questionnaires during the transition period. Active participants with an initial plan approved during the period 1 July 2016 to 31 March 2019 are included.

Age group: birth to end of age 6

## 6.1 Participants 0 to before school

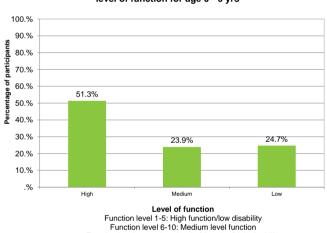


### 6.3 Family/carers of participants 0 to 14 (selected indicators)



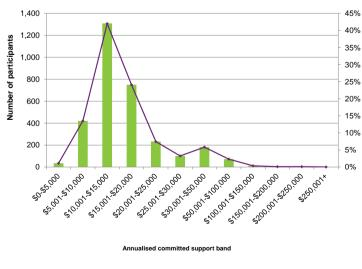
## Participant characteristics

### 6.5 Distribution of active participants with an approved plan by level of function for age 0 - 6 yrs



### 6.7 Distribution of active participants with an approved plan by annualised committed support band for age 0 - 6 yrs

Function level 11-15: Low level of function/high disability



Number of participants

# -- Proportion of participants

## 6.2 Description of key participant outcome domains

Outcome statements for children aged 0-6 years (or school entry):

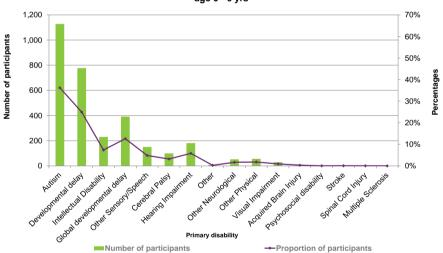
- Children gain functional, developmental and coping skills that are appropriate to their ability and circumstances / specialist services
- 2. Children show evidence of self-determination in
- their everyday lives Children participate meaningfully in family life Children participate meaningfully in community

## 6.4 Description of key carer outcome domains

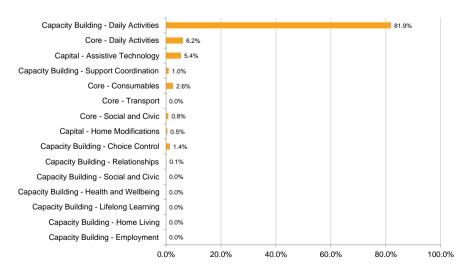
Outcome statements for families / carers of children with disability aged 0-6 years:

- 1. Families know their rights and advocate effectively for their children
- 2. Families feel supported
- Families are able to gain access to desired services, programs, and activities in their community
   Families help their children develop and learn
- 5. Families enjoy health and wellbeing

### 6.6 Distribution of active participants with an approved plan by primary disability for age 0 - 6 yrs



### 6.8 Total annualised committed support for active participants with an approved plan by support category for age 0-6 yrs



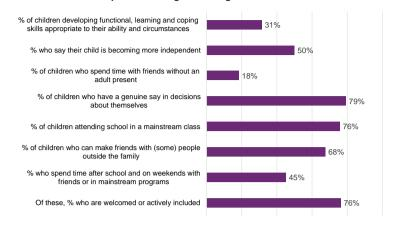
**SA Public Dashboard** 



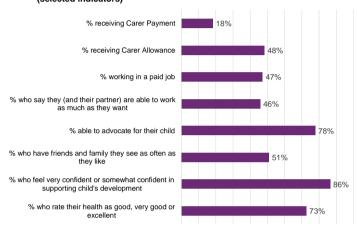
6. Participants and carers outcomes and support packages by participant age group

# ge group: age 7 to end of age 14

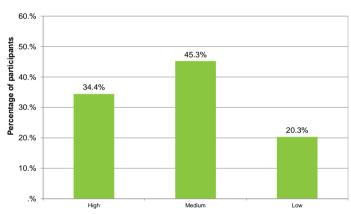
### 6.9 Participants starting school age 7 to 14



### 6.11 Family/carers of participants 0 to 14 (selected indicators)



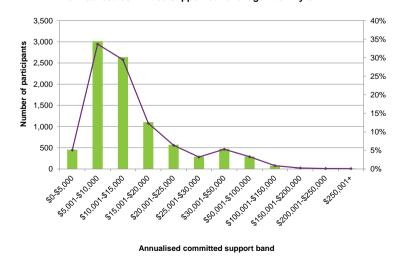
### 6.13 Distribution of active participants with an approved plan by level of function for age 7 to 14 yrs



Level of function Function level 1-5: High function/low disability Function level 6-10: Medium level function Function level 11-15: Low level of function/high disability

# Support packag

### 6.15 Distribution of active participants with an approved plan by annualised committed support band for age 7 to 14 yrs



Number of participants

-Proportion of participants

## 6.10 Description of key participant outcome domains

31 March 2019

Outcome statements for children aged 7 (or school entry) - 14 years:

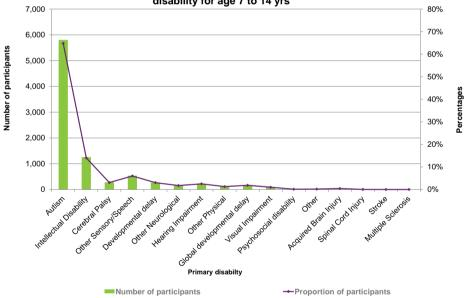
- 1. Children gain functional, developmental and coping skills that are appropriate to their ability and circumstances / specialist services
- 2. Children show evidence of self-determination in their everyday lives
- 3. Children participate meaningfully in family life
- 4. Children participate meaningfully in community

## 6.12 Description of key carer outcome domains

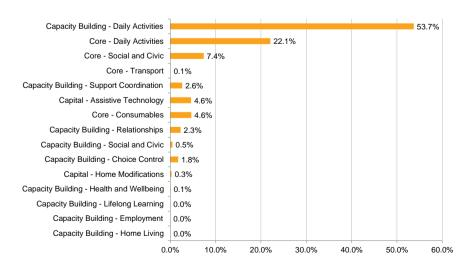
Outcome statements for families / carers of children with disability aged 7-14 years:

- Families know their rights and advocate effectively
- for their children
- Families feel supported
  Families are able to gain access to desired services, programs, and activities in their
- community
  Families help their children develop and learn
- Families enjoy health and wellbeing

### 6.14 Distribution of active participants with an approved plan by primary disability for age 7 to 14 yrs



### 6.16 Total annualised committed support for active participants with an approved plan by support category for age 7 to 14 yrs





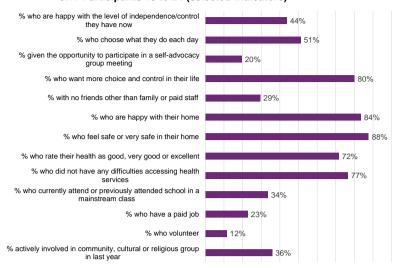
ndis

6. Participants and carers outcomes and support packages by participant age group

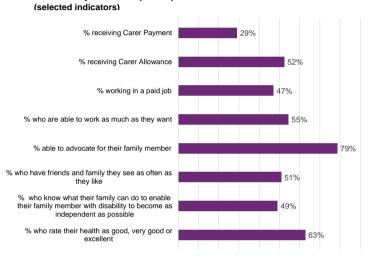
Age group: age 15 to age 24

Baseline outcomes - participants

### 6.17 Participants 15 to 24 (selected indicators)

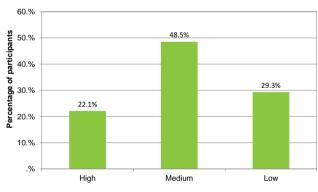


# 6.19 Family/carers of participants 15 to 24



# Participant characteristics

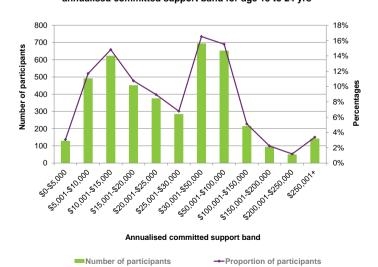
# 6.21 Distribution of active participants with an approved plan by level of function for age 15 to 24 yrs



Level of function
Function level 1-5: High function/low disability
Function level 6-10: Medium level function
Function level 11-15: Low level of function/high disability

Support packages

# 6.23 Distribution of active participants with an approved plan by annualised committed support band for age 15 to 24 yrs



### 6.18 Description of key participant outcome domains

31 March 2019

The adult framework consists of 8 participant domains:

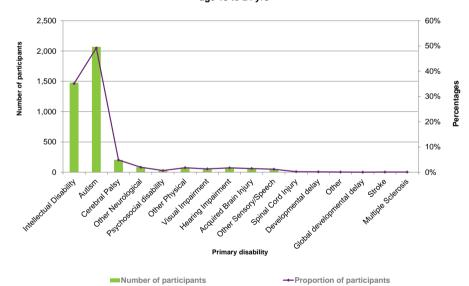
1. Choice and control
2. Daily living activities
3. Relationships
4. Home
5. Health and wellbeing
6. Lifelong learning
7. Work
8. Social, community and civic participation

## 6.20 Description of key carer outcome domains

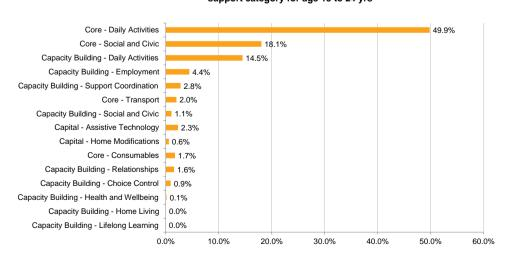
Outcome statements for families / carers of participants aged 15-24 years:

1. Families know their rights and advocate effectively for their young person with disability
2. Families have the support they need to care
3. Families are able to gain access to desired services, programs, and activities in their community
4. Families help their young person become independent
5. Families enjoy health and wellbeing

# 6.22 Distribution of active participants with an approved plan by primary disability for age 15 to 24 yrs



6.24 Total annualised committed support for active participants with an approved plan by support category for age 15 to 24 yrs

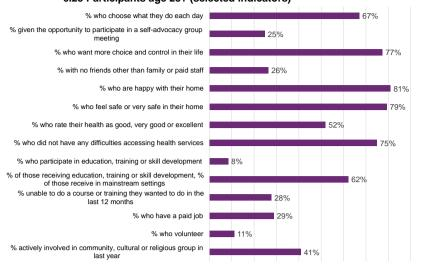




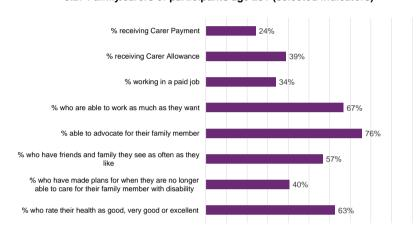
**SA Public Dashboard** 31 March 2019

## 6. Participants and carers outcomes and support packages by participant age group

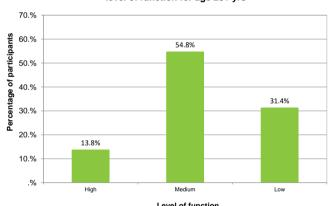
# 6.25 Participants age 25+ (selected indicators)



### 6.27 Family/carers of participants age 25+ (selected indicators)

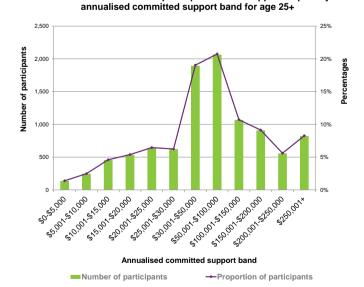


### 6.29 Distribution of active participants with an approved plan by level of function for age 25+ yrs



Level of function
Function level 1-5: High function/low disability
Function level 6-10: Medium level function Function level 11-15: Low level of function/high disability

# 6.31 Distribution of active participants with an approved plan by



## 6.26 Description of key participant outcome domains

The adult framework consists of 8 participant domains:

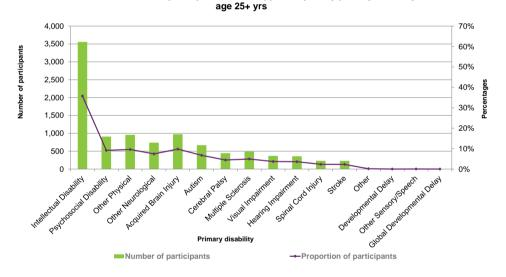
- 1. Choice and control
- 2. Daily activities 3. Relationships
- 4. Home
- 5. Health and wellbeing
- 6. Lifelong learning
- 8. Social, community and civic participation

### 6.28 Description of key carer outcome domains

The adult framework consists of 5 family / carer domains:

- 1. Families know their rights and advocate effectively for their family member with disability
- 2. Families have the support they need to care 3. Families are able to gain access to desired
- services, programs, and activities in their community
- 4. Families have succession plans 5. Families enjoy health and wellbeing

# 6.30 Distribution of active participants with an approved plan by primary disability for



# 6.32 Total annualised committed support for active participants with an approved plan by support category for age 25+

