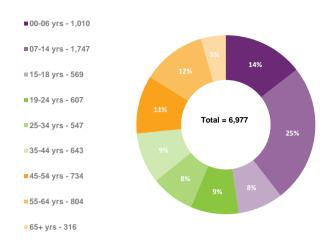


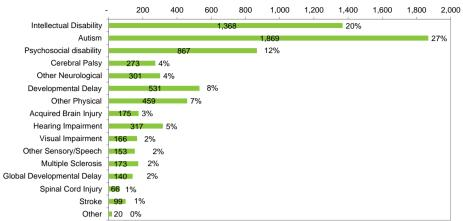
30 June 2019

1. Participant characteristics

1.1 Age profile of active participants with an approved plan (no. of participants)

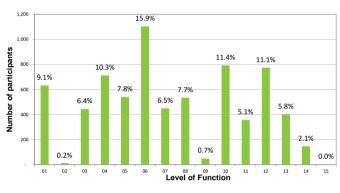


1.2 Primary disability of active participants with an approved plan



Number of participants

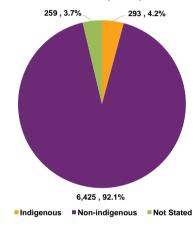
1.3 The level of function of active participants with an approved plan



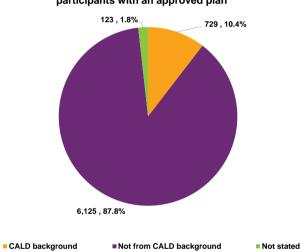
01 = high functional capacity (low level of disability); 15 = low functional capacity (high level of disability)

■ Number of Participants

1.4 Indigenous status of active participants with an approved plan

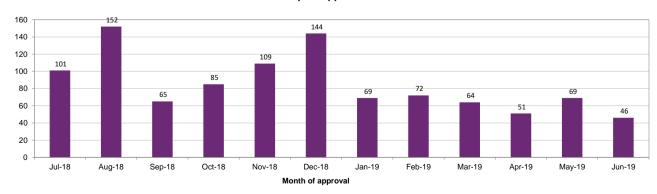


1.5 Culturally and Linguistically Diverse (CALD) status of active participants with an approved plan



2. Plan approvals

2.1 Month of initial plan approval



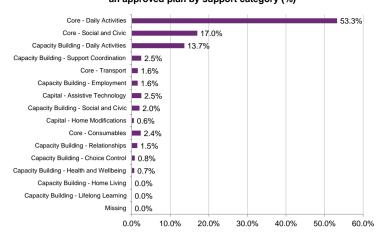


ndis

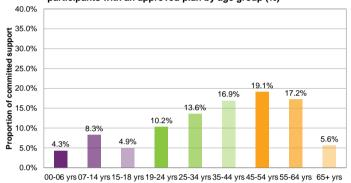
3. Total annualised committed supports - most recent approved plans

\$0.4bn is included in the current plans of the 6,977 active participants.

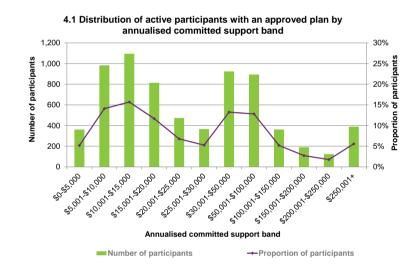
3.1 Total annualised committed supports for active participants with an approved plan by support category (%)



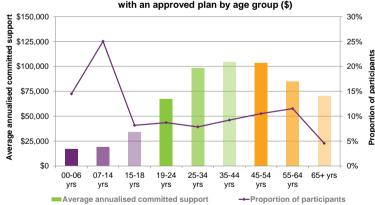
3.3 Total annualised committed supports for active participants with an approved plan by age group (%)



4. Average annualised committed supports - most recent approved plans

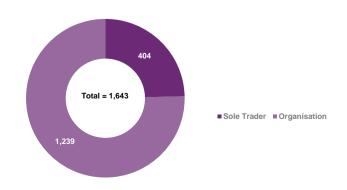


4.3 Average annualised committed supports for active participants

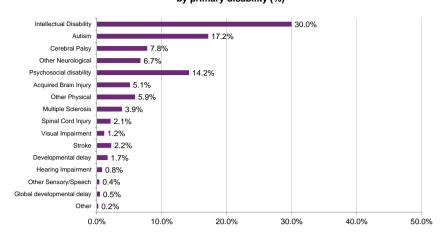


5. Providers

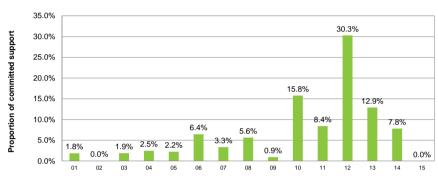
5.1 Registered providers as at 30 June 2019 by entity type



3.2 Total annualised committed supports for active participants with an approved plan by primary disability (%)



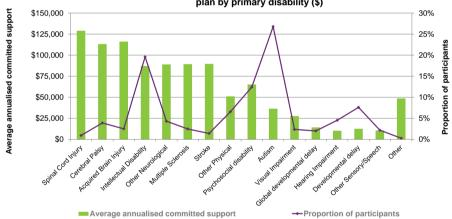
3.4 Total annualised committed supports for active participants with a function score and an approved plan by level of function (%)



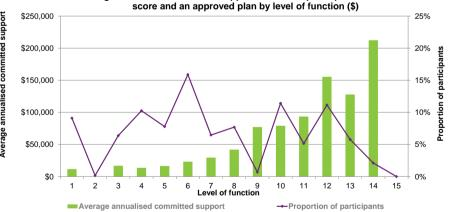
01 = high functional capacity (low level of disability) 15 = low functional capacity (high level of disability)

Level of Function

4.2 Average annualised committed supports for active participants with an approved plan by primary disability (\$)



4.4 Average annualised committed supports for active participants with a function



O1 = high functional capacity (low level of disability); 15 = low functional capacity (high level of disability)

Table 5.2 Registered providers as at 30 June 2019 by registration group

Registration Group	# Providers	Registration Group	# Providers
Therapeutic Supports	321	Community Nursing Care	131
Household Tasks	342	Personal Activities High	87
Assist-Travel/Transport	260	Assistive Equip-Recreation	287
Innov Community Participation	222	Plan Management	62
Assist Prod-Pers Care/Safety	513	Daily Tasks/Shared Living	85
Early Childhood Supports	146	Comms & Info Equipment	203
Home Modification	202	Custom Prosthetics	116
Participate Community	126	Interpret/Translate	76
Personal Mobility Equipment	366	Specialised Disability Accommodation	96
Ex Phys Pers Training	172	Assist Access/Maintain Employ	59
Development-Life Skills	123	Vision Equipment	85
Assist-Life Stage, Transition	130	Specialised Driver Training	66
Accommodation/Tenancy	58	Hearing Equipment	75
Assistive Prod-Household Task	246	Vehicle modifications	61
Assist Personal Activities	109	Spec Support Employ	20
Support Coordination	84	Specialised Hearing Services	13
Behaviour Support	87	Hearing Services	9
Group/Centre Activities	86	Assistance Animals	4



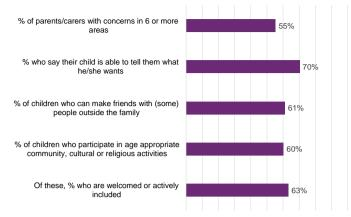
6. Participants and carers outcomes and support packages by participant age group

30 June 2019

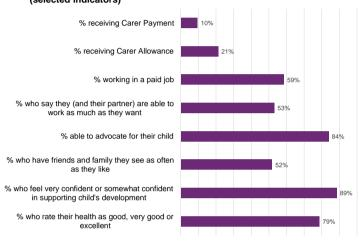
Baseline measures (i.e. on scheme entry) are collected on participants from the short-form outcomes framework (SFOF) questionnaires during the transition period. Active participants with an initial plan approved during the period 1 July 2016 to 30 June 2019 are included.

Age group: birth to end of age 6

6.1 Participants 0 to before school

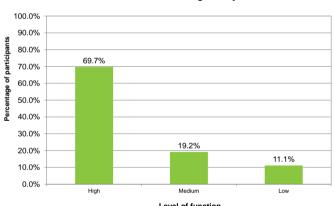


6.3 Family/carers of participants 0 to 14 (selected indicators)



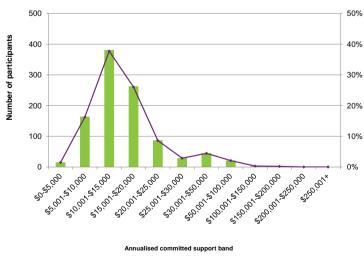
Participant characteristics

6.5 Distribution of active participants with an approved plan by level of function for age 0 - 6 yrs



Level of functionFunction level 1-5: High function/low disability
Function level 6-10: Medium level function Function level 11-15: Low level of function/high disability

6.7 Distribution of active participants with an approved plan by annualised committed support band for age 0 - 6 yrs



Number of participants

-- Proportion of participants

6.2 Description of key participant outcome domains

Outcome statements for children aged 0-6 years (or school entry):

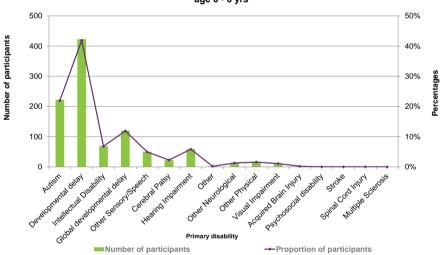
- Children gain functional, developmental and coping skills that are appropriate to their ability and circumstances / specialist services
- 2. Children show evidence of self-determination in
- their everyday lives Children participate meaningfully in family life Children participate meaningfully in community

6.4 Description of key carer outcome domains

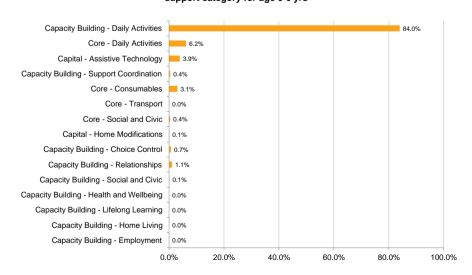
Outcome statements for families / carers of children with disability aged 0-6 years:

- 1. Families know their rights and advocate effectively for their children
- 2. Families feel supported
- Families are able to gain access to desired services, programs, and activities in their community
 Families help their children develop and learn
- 5. Families enjoy health and wellbeing

6.6 Distribution of active participants with an approved plan by primary disability for age 0 - 6 yrs



6.8 Total annualised committed supports for active participants with an approved plan by support category for age 0-6 yrs



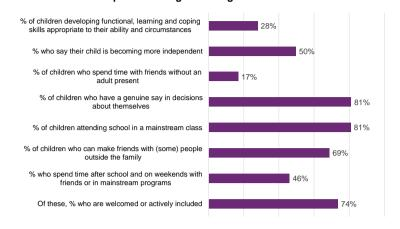
ACT Public Dashboard



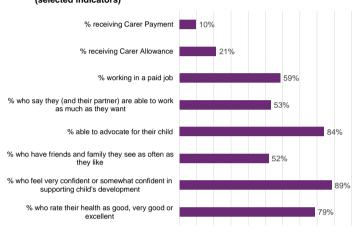
6. Participants and carers outcomes and support packages by participant age group

ge group: age 7 to end of age 14

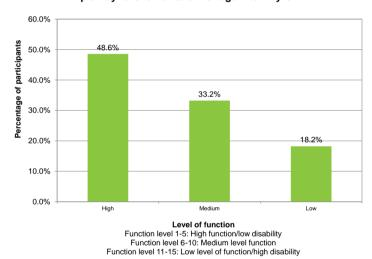
6.9 Participants starting school age 7 to 14



6.11 Family/carers of participants 0 to 14 (selected indicators)

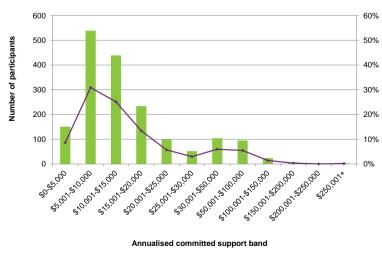


6.13 Distribution of active participants with an approved plan by level of function for age 7 to 14 yrs



Support packag

6.15 Distribution of active participants with an approved plan by annualised committed support band for age 7 to 14 yrs



Number of participants

-Proportion of participants

6.10 Description of key participant outcome domains

30 June 2019

Outcome statements for children aged 7 (or school entry) - 14 years:

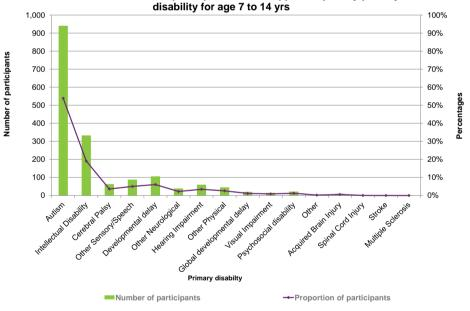
- Children gain functional, developmental and coping skills that are appropriate to their ability and circumstances / specialist services
- 2. Children show evidence of self-determination in their everyday lives
- 3. Children participate meaningfully in family life
- 4. Children participate meaningfully in community

6.12 Description of key carer outcome domains

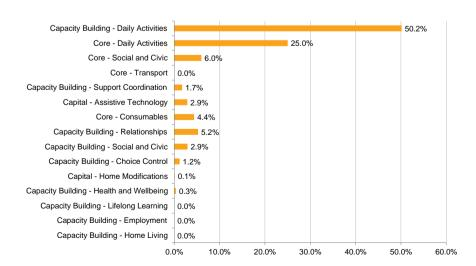
Outcome statements for families / carers of children with disability aged 7-14 years:

- Families know their rights and advocate effectively
- for their children
- Families feel supported
 Families are able to gain access to desired services, programs, and activities in their
- community
 Families help their children develop and learn
- Families enjoy health and wellbeing

6.14 Distribution of active participants with an approved plan by primary



6.16 Total annualised committed supports for active participants with an approved plan by support category for age 7 to 14 yrs



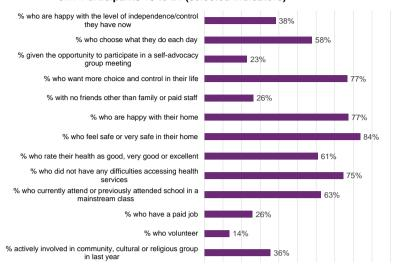


6. Participants and carers outcomes and support packages by participant age group

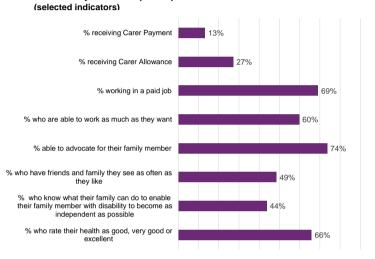
Age group: age 15 to age 24

Baseline outcomes - participants

6.17 Participants 15 to 24 (selected indicators)

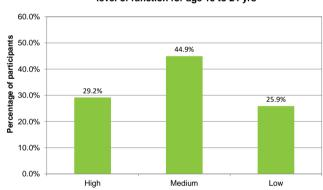


3aseline outcomes - family 6.19 Family/carers of participants 15 to 24



Participant characteristics

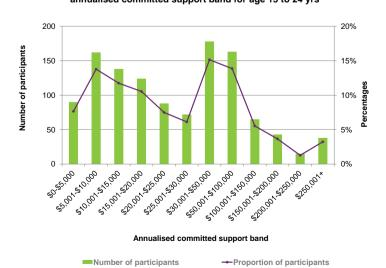
6.21 Distribution of active participants with an approved plan by level of function for age 15 to 24 yrs



Level of function
Function level 1-5: High function/low disability
Function level 6-10: Medium level function
Function level 11-15: Low level of function/high disability

Support packages

6.23 Distribution of active participants with an approved plan by annualised committed support band for age 15 to 24 yrs



6.18 Description of key participant outcome domains

30 June 2019

The adult framework consists of 8 participant domains:

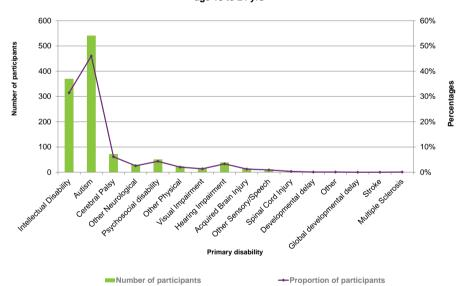
1. Choice and control
2. Daily living activities
3. Relationships
4. Home
5. Health and wellbeing
6. Lifelong learning
7. Work
8. Social, community and civic participation

6.20 Description of key carer outcome domains

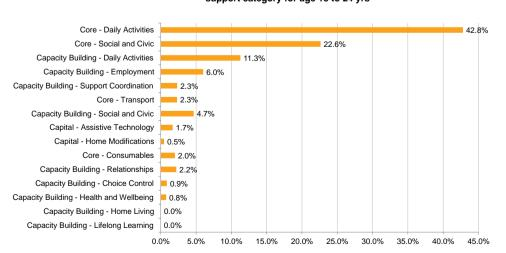
Outcome statements for families / carers of participants aged 15-24 years:

1. Families know their rights and advocate effectively for their young person with disability
2. Families have the support they need to care
3. Families are able to gain access to desired services, programs, and activities in their community
4. Families help their young person become independent
5. Families enjoy health and wellbeing

6.22 Distribution of active participants with an approved plan by primary disability for age 15 to 24 yrs



6.24 Total annualised committed supports for active participants with an approved plan by support category for age 15 to 24 yrs

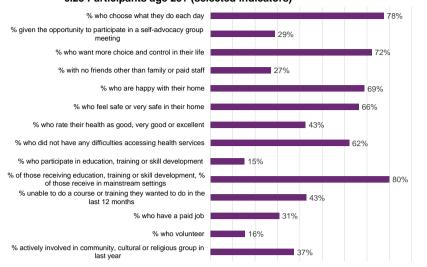




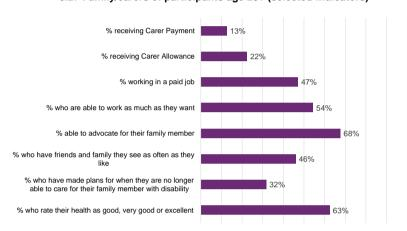
ACT Public Dashboard 30 June 2019

6. Participants and carers outcomes and support packages by participant age group

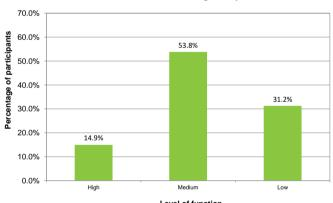
6.25 Participants age 25+ (selected indicators)



6.27 Family/carers of participants age 25+ (selected indicators)

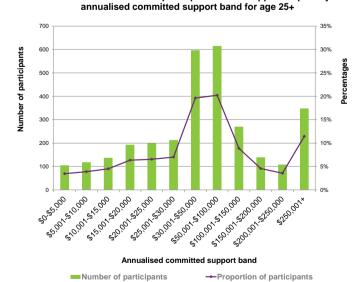


6.29 Distribution of active participants with an approved plan by level of function for age 25+ yrs



Level of function
Function level 1-5: High function/low disability
Function level 6-10: Medium level function Function level 11-15: Low level of function/high disability

6.31 Distribution of active participants with an approved plan by



6.26 Description of key participant outcome domains

The adult framework consists of 8 participant domains:

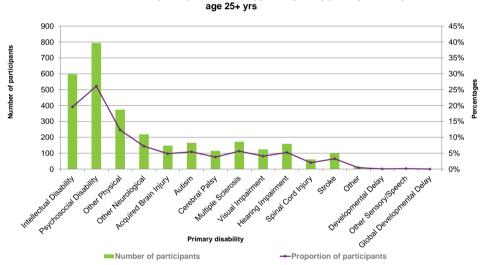
- 1. Choice and control
- 2. Daily activities 3. Relationships
- 4. Home
- 5. Health and wellbeing
- 6. Lifelong learning
- 8. Social, community and civic participation

6.28 Description of key carer outcome domains

The adult framework consists of 5 family / carer domains:

- 1. Families know their rights and advocate effectively for their family member with disability
- 2. Families have the support they need to care 3. Families are able to gain access to desired services, programs, and activities in their
- community
- 4. Families have succession plans 5. Families enjoy health and wellbeing

6.30 Distribution of active participants with an approved plan by primary disability for



6.32 Total annualised committed supports for active participants with an approved plan by support category for age 25+

