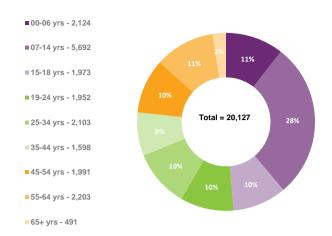


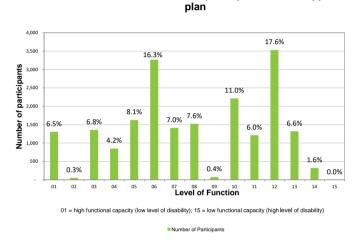
**WA Public Dashboard** 30 September 2019

### 1. Participant characteristics

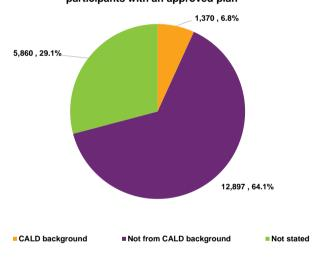
# 1.1 Age profile of active participants with an approved plan (no. of



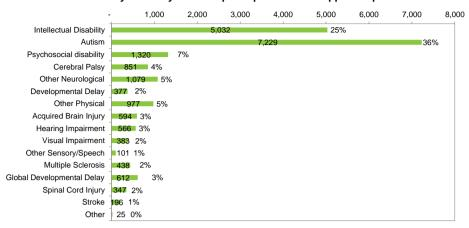
## 1.3 The level of function of active participants with an approved



#### 1.5 Culturally and Linguistically Diverse (CALD) status of active participants with an approved plan

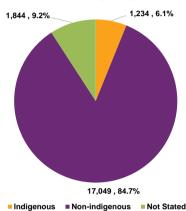


### 1.2 Primary disability of active participants with an approved plan



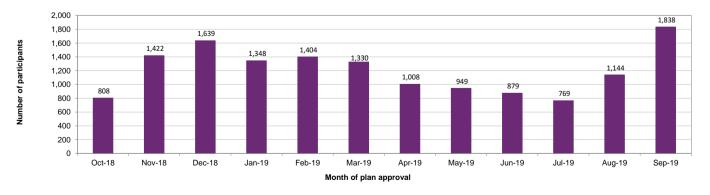
Number of participants

### 1.4 Indigenous status of active participants with an approved plan



## 2. Active plan approvals

## 2.1 Number of active participants by month of plan approval



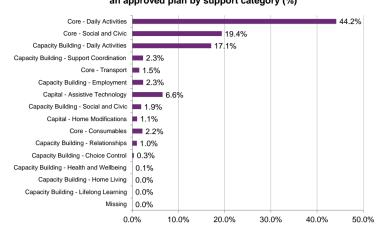


# ndis

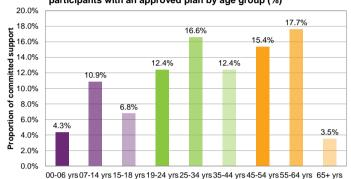
### 3. Total annualised committed supports - most recent approved plans

\$1.2bn is included in the current plans of the 20,127 active participants.

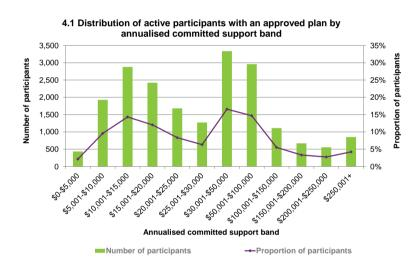
# 3.1 Total annualised committed supports for active participants with an approved plan by support category (%)



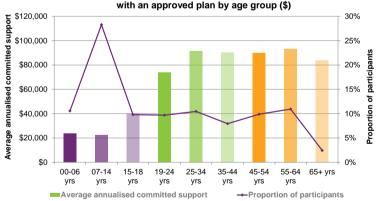
3.3 Total annualised committed supports for active participants with an approved plan by age group (%)



4. Average annualised committed supports - most recent approved plans



4.3 Average annualised committed supports for active participants

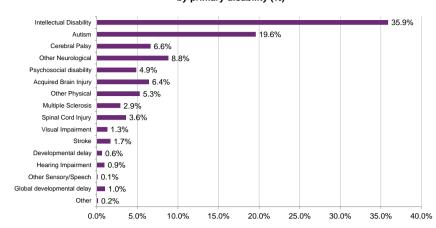


## 5. Providers

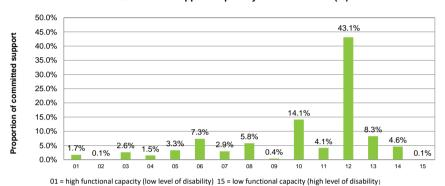
## 5.1 Active providers as at 30 September 2019 by entity type

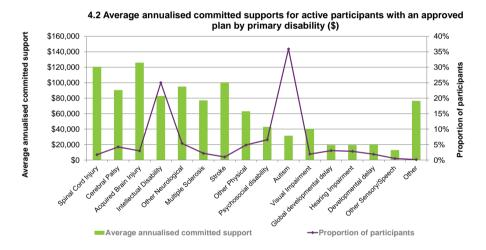


## 3.2 Total annualised committed supports for active participants with an approved plan by primary disability (%)

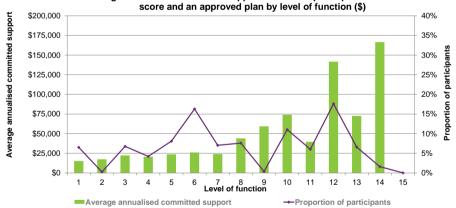


3.4 Total annualised committed supports for active participants with a function score and an approved plan by level of function (%)






4.4 Average annualised committed supports for active participants with a function



01 = high functional capacity (low level of disability); 15 = low functional capacity (high level of disability);

Table 5.2 Active providers as at 30 September 2019 by registration group

egistration Group	# Providers Registration Group		# Providers
Therapeutic Supports	392	Community Nursing Care	26
Household Tasks	152	Personal Activities High	136
Assist-Travel/Transport	116	Assistive Equip-Recreation	23
Innov Community Participation	19	Daily Tasks/Shared Living	101
Assist Prod-Pers Care/Safety	234	Plan Management	79
Early Childhood Supports	173	Comms & Info Equipment	34
Participate Community	209	Custom Prosthetics	68
Home Modification	28	Interpret/Translate	16
Assist-Life Stage, Transition	177	Specialised Disability Accommodation	1
Development-Life Skills	124	Assist Access/Maintain Employ	46
Assist Personal Activities	194	Vision Equipment	13
Ex Phys Pers Training	27	Specialised Driver Training	23
Personal Mobility Equipment	113	Hearing Equipment	8
Accommodation/Tenancy	14	Vehicle modifications	12
Assistive Prod-Household Task	19	Spec Support Employ	17
Support Coordination	54	Specialised Hearing Services	5
Group/Centre Activities	104	Hearing Services	3
Behaviour Support	78	Assistance Animals	7

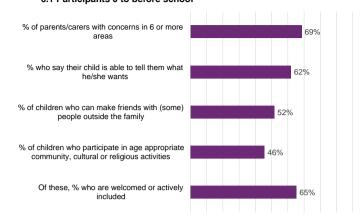


### 6. Participants and carers outcomes and support packages by participant age group

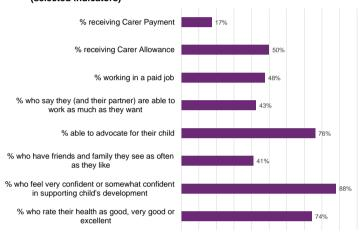
Baseline measures (i.e. on scheme entry) are collected on participants from the short-form outcomes framework (SFOF) questionnaires during the transition period. Active participants with an initial plan approved during the period 1 July 2016 to 30 September 2019 are included.

## Age group: birth to age 6

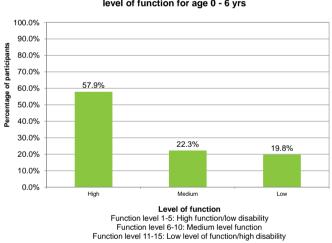
## 6.1 Participants 0 to before school



#### 6.3 Family/carers of participants 0 to 14 (selected indicators)

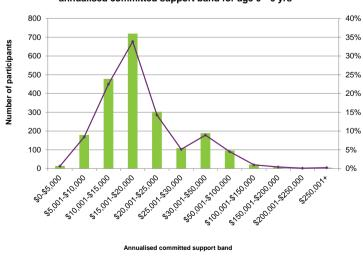


#### 6.5 Distribution of active participants with an approved plan by level of function for age 0 - 6 yrs



# Support packages

#### 6.7 Distribution of active participants with an approved plan by annualised committed support band for age 0 - 6 yrs



Number of participants

→ Proportion of participants

### 6.2 Description of key participant outcome domains

Outcome statements for children aged 0-6 years (or school entry):

- Children gain functional, developmental and coping skills that are appropriate to their ability and circumstances / specialist services
- 2. Children show evidence of self-determination in their everyday lives
- Children participate meaningfully in family life
- Children participate meaningfully in community

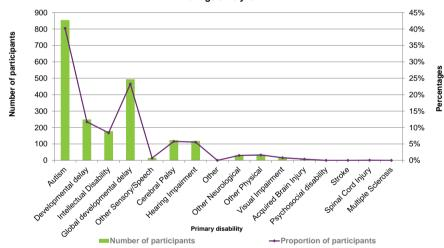
#### 6.4 Description of key carer outcome domains

Outcome statements for families / carers of children with disability aged 0-6 years:

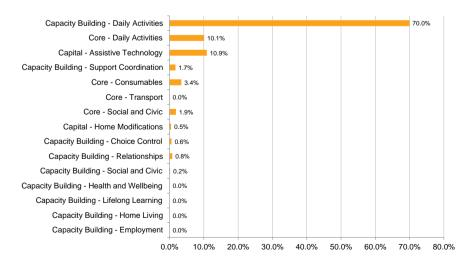
- 1. Families know their rights and advocate effectively
- for their children
- 2. Families feel supported
- Families are able to gain access to desired services, programs, and activities in their community
   Families help their children develop and learn

- 5. Families enjoy health and wellbeing

#### 6.6 Distribution of active participants with an approved plan by primary disability for age 0 - 6 yrs



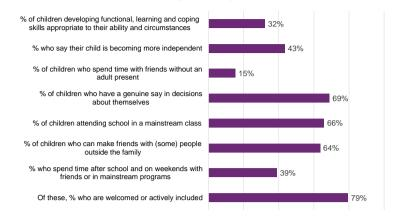
#### 6.8 Total annualised committed supports for active participants with an approved plan by support category for age 0-6 yrs



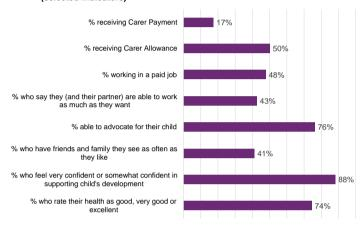
WA Public Dashboard

## Age group: age 7 to age 14

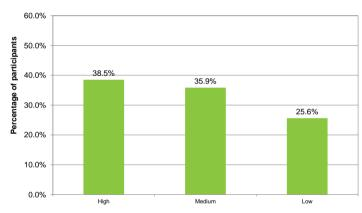
#### 6.9 Participants starting school age 7 to 14



#### 6.11 Family/carers of participants 0 to 14 (selected indicators)

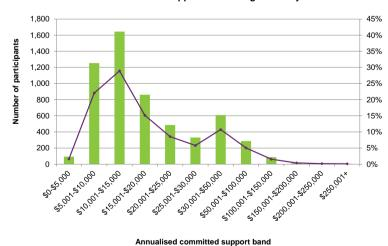


#### 6.13 Distribution of active participants with an approved plan by level of function for age 7 to 14 yrs



Level of function
Function level 1-5: High function/low disability
Function level 6-10: Medium level function Function level 11-15: Low level of function/high disability

#### 6.15 Distribution of active participants with an approved plan by annualised committed support band for age 7 to 14 yrs



Number of participants

→ Proportion of participants

### 6.10 Description of key participant outcome domains

30 September 2019

Outcome statements for children aged 7 (or school entry) - 14 years:

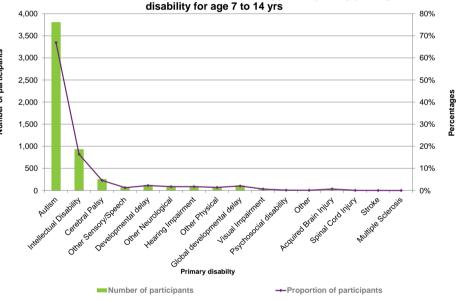
- Children gain functional, developmental and coping skills that are appropriate to their ability and circumstances / specialist services
- Children show evidence of self-determination in their everyday lives
- 3. Children participate meaningfully in family life
- 4. Children participate meaningfully in community

#### 6.12 Description of key carer outcome domains

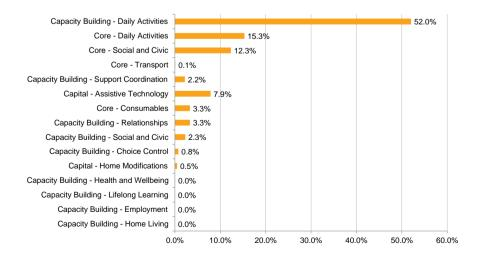
Outcome statements for families / carers of children with disability aged 7-14 years:

- 1. Families know their rights and advocate effectively for their children
- Families feel supported
- Families are able to gain access to desired services, programs, and activities in their community
- Families help their children develop and learn
- Families enjoy health and wellbeing

### 6.14 Distribution of active participants with an approved plan by primary



#### 6.16 Total annualised committed supports for active participants with an approved plan by support category for age 7 to 14 yrs

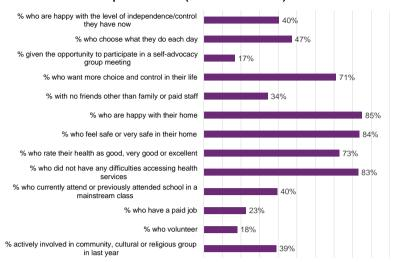




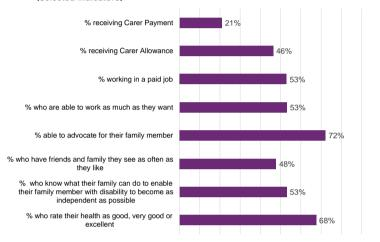
### 6. Participants and carers outcomes and support packages by participant age group

## Age group: age 15 to age 24

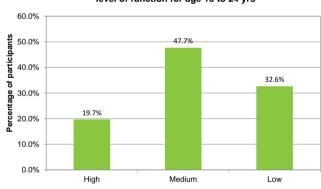
### 6.17 Participants 15 to 24 (selected indicators)



#### 6.19 Family/carers of participants 15 to 24 (selected indicators)



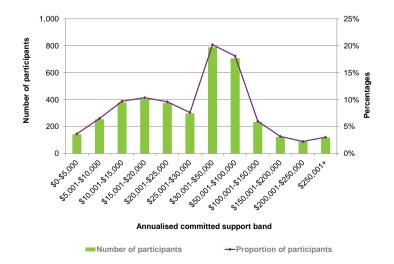
#### 6.21 Distribution of active participants with an approved plan by level of function for age 15 to 24 yrs



Level of function Function level 1-5: High function/low disability Function level 6-10: Medium level function Function level 11-15: Low level of function/high disability

## Support packages

#### 6.23 Distribution of active participants with an approved plan by annualised committed support band for age 15 to 24 yrs



#### 6.18 Description of key participant outcome domains

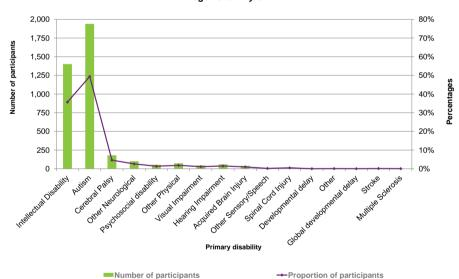


### 6.20 Description of key carer outcome domains

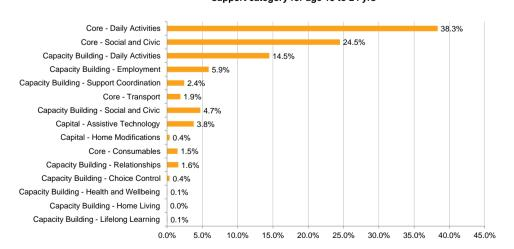
Outcome statements for families / carers of participants aged 15-24 years:

- Families know their rights and advocate effectively for their young person with disability
   Families have the support they need to care
- 3. Families are able to gain access to desired services, programs, and activities in their
- 4. Families help their young person become independent
- 5. Families enjoy health and wellbeing

#### 6.22 Distribution of active participants with an approved plan by primary disability for age 15 to 24 yrs



6.24 Total annualised committed supports for active participants with an approved plan by support category for age 15 to 24 yrs

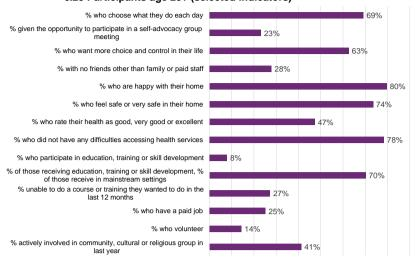




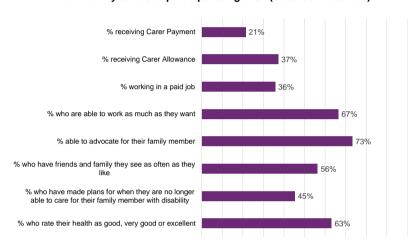
6. Participants and carers outcomes and support packages by participant age group

Age group: age 25+

### 6.25 Participants age 25+ (selected indicators)

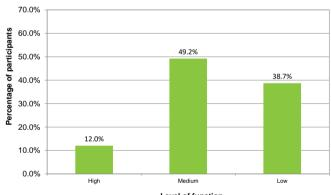


#### 6.27 Family/carers of participants age 25+ (selected indicators)



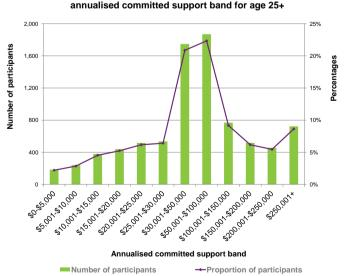
### Participant characteristics

# 6.29 Distribution of active participants with an approved plan by level of function for age 25+ yrs



Level of function
Function level 1-5: High function/low disability
Function level 6-10: Medium level function Function level 11-15: Low level of function/high disability

## 6.31 Distribution of active participants with an approved plan by



### 6.26 Description of key participant outcome domains

30 September 2019

The adult framework consists of 8 participant

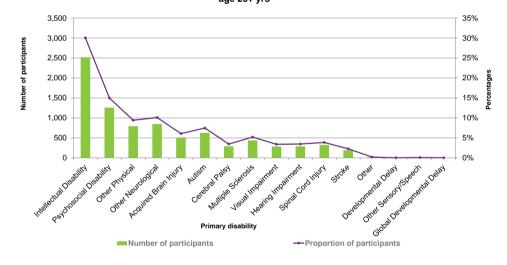
- 1. Choice and control
- 2. Daily activities
- 3. Relationships
- 5. Health and wellbeing 6. Lifelong learning
- 7. Work
- 8. Social, community and civic participation

#### 6.28 Description of key carer outcome domains

The adult framework consists of 5 family / carer

- 1. Families know their rights and advocate
- effectively for their family member with disability 2. Families have the support they need to care 3. Families are able to gain access to desired
- services, programs, and activities in their community
- 4. Families have succession plans
- 5. Families enjoy health and wellbeing

#### 6.30 Distribution of active participants with an approved plan by primary disability for age 25+ yrs



#### 6.32 Total annualised committed supports for active participants with an approved plan by support category for age 25+

