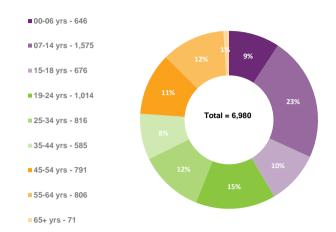


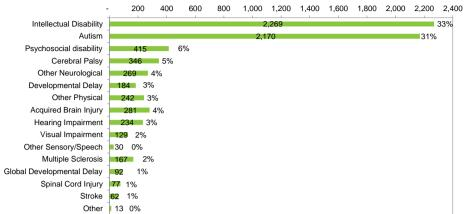
30 September 2019

# 1. Participant characteristics

# 1.1 Age profile of active participants with an approved plan (no. of

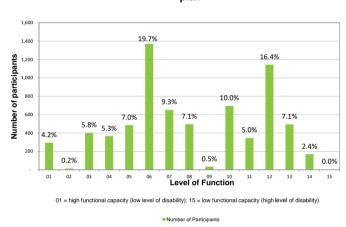


# 1.2 Primary disability of active participants with an approved plan

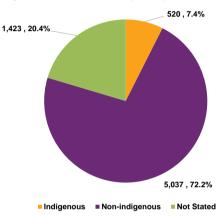


Number of participants

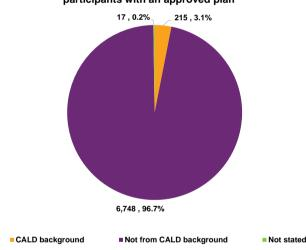
## 1.3 The level of function of active participants with an approved plan



# 1.4 Indigenous status of active participants with an approved plan



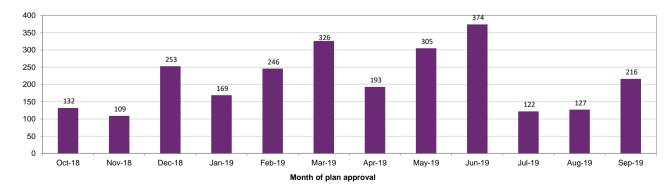
1.5 Culturally and Linguistically Diverse (CALD) status of active participants with an approved plan




# 2. Active plan approvals

Number of partic

# 2.1 Number of active participants by month of plan approval



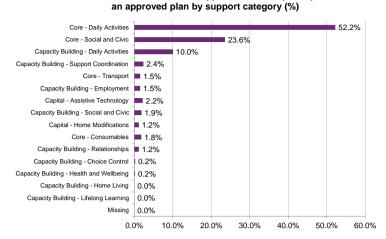


# nais

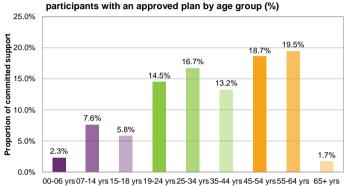
## 3. Total annualised committed supports - most recent approved plans

\$0.6bn is included in the current plans of the 6,980 active participants.

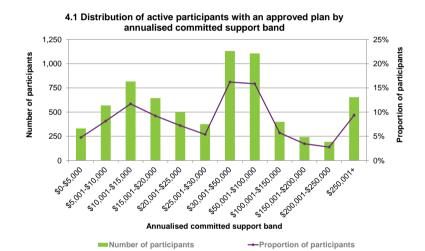
# 3.1 Total annualised committed supports for active participants with



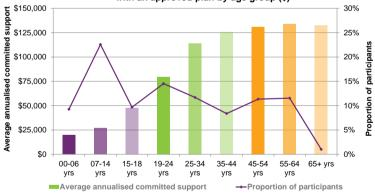
# 3.3 Total annualised committed supports for active



## 4. Average annualised committed supports - most recent approved plans



4.3 Average annualised committed supports for active participants with an approved plan by age group (\$)

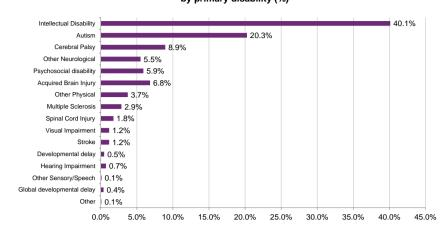


# 5. Providers

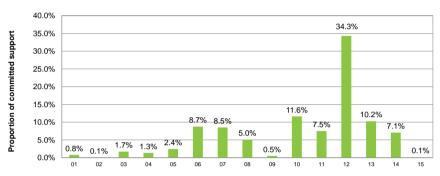
# 5.1 Active providers as at 30 September 2019 by entity type



# 3.2 Total annualised committed supports for active participants with an approved plan by primary disability (%)

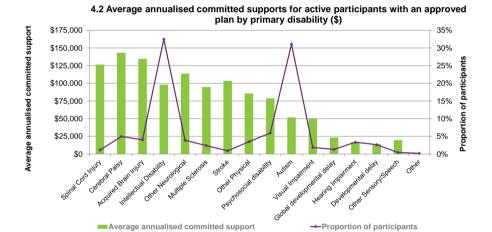


# 3.4 Total annualised committed supports for active participants with a function score and an approved plan by level of function (%)



01 = high functional capacity (low level of disability) 15 = low functional capacity (high level of disability)

Level of Function



4.4 Average annualised committed supports for active participants with a function score and an approved plan by level of function (\$) \$250,000 25% mitted s \$200,000 20% \$150,000 15% \$100,000 10% 5% \$50,000 \$0 0% 3 4 5 6 10 11 12 13 14 15 7 8 9 Level of function

→ Proportion of participants

01 = high functional capacity (low level of disability); 15 = low functional capacity (high level of disability)

Average annualised committed support

Table 5.2 Active providers as at 30 September 2019 by registration group

egistration Group	# Providers	Registration Group	# Provider
Therapeutic Supports	342	Community Nursing Care	14
Household Tasks	107	Personal Activities High	104
Assist-Travel/Transport	83	Assistive Equip-Recreation	19
Innov Community Participation	18	Daily Tasks/Shared Living	88
Assist Prod-Pers Care/Safety	171	Plan Management	48
Early Childhood Supports	91	Comms & Info Equipment	33
Participate Community	174	Custom Prosthetics	42
Home Modification	22	Interpret/Translate	9
Assist-Life Stage, Transition	150	Specialised Disability Accommodation	11
Development-Life Skills	106	Assist Access/Maintain Employ	40
Assist Personal Activities	153	Vision Equipment	14
Ex Phys Pers Training	42	Specialised Driver Training	4
Personal Mobility Equipment	61	Hearing Equipment	20
Accommodation/Tenancy	13	Vehicle modifications	17
Assistive Prod-Household Task	15	Spec Support Employ	24
Support Coordination	29	Specialised Hearing Services	4
Group/Centre Activities	101	Hearing Services	2
Behaviour Support	60	Assistance Animals	5

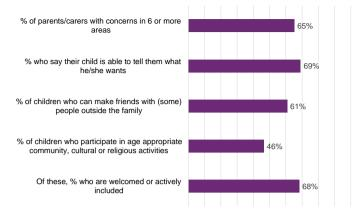


## 6. Participants and carers outcomes and support packages by participant age group

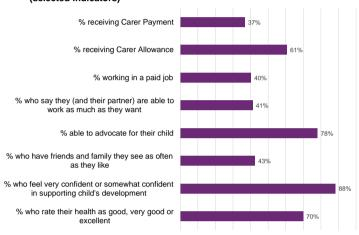
Baseline measures (i.e. on scheme entry) are collected on participants from the short-form outcomes framework (SFOF) questionnaires during the transition period. Active participants with an initial plan approved during the period 1 July 2016 to 30 September 2019 are included.

Age group: birth to age 6

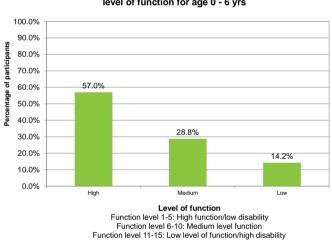
### 6.1 Participants 0 to before school



### 6.3 Family/carers of participants 0 to 14 (selected indicators)

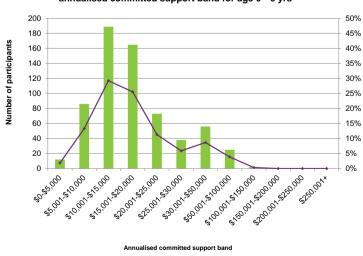


### 6.5 Distribution of active participants with an approved plan by level of function for age 0 - 6 yrs



# Support packages

### 6.7 Distribution of active participants with an approved plan by annualised committed support band for age 0 - 6 yrs



Number of participants

--Proportion of participants

# 6.2 Description of key participant outcome domains

Outcome statements for children aged 0-6 years (or school entry):

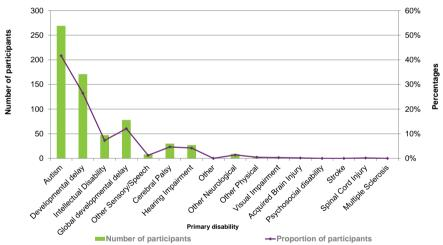
- Children gain functional, developmental and coping skills that are appropriate to their ability and circumstances / specialist services
- 2. Children show evidence of self-determination in their everyday lives
- Children participate meaningfully in family life
- Children participate meaningfully in community

## 6.4 Description of key carer outcome domains

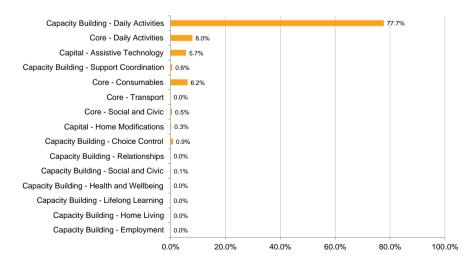
Outcome statements for families / carers of children with disability aged 0-6 years:

- 1. Families know their rights and advocate effectively for their children
- 2. Families feel supported
- Families are able to gain access to desired services, programs, and activities in their community
   Families help their children develop and learn
- 5. Families enjoy health and wellbeing

### 6.6 Distribution of active participants with an approved plan by primary disability for age 0 - 6 yrs



### 6.8 Total annualised committed supports for active participants with an approved plan by support category for age 0-6 yrs



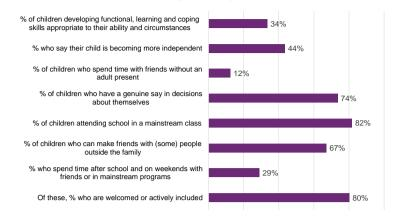
**TAS Public Dashboard** 



6. Participants and carers outcomes and support packages by participant age group

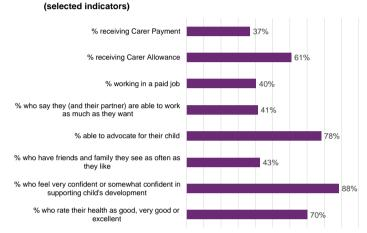
# Age group: age 7 to age 14

## 6.9 Participants starting school age 7 to 14



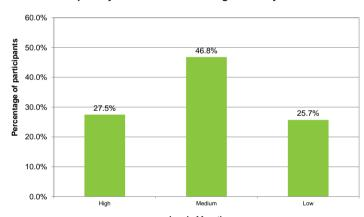
### Baseline outcomes - family

# 6.11 Family/carers of participants 0 to 14



# Participant characteristics

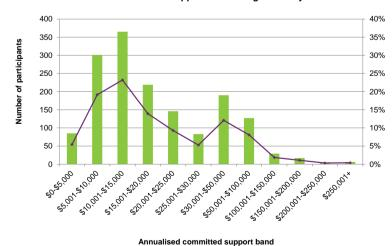
# 6.13 Distribution of active participants with an approved plan by level of function for age 7 to 14 yrs



Level of function
Function level 1-5: High function/low disability
Function level 6-10: Medium level function
Function level 11-15: Low level of function/high disability

# Support packages

# 6.15 Distribution of active participants with an approved plan by annualised committed support band for age 7 to 14 yrs



Annuansed Committed

Number of participants

→Proportion of participants

# 6.10 Description of key participant outcome domains

30 September 2019

Outcome statements for children aged 7 (or school entry) - 14 years:

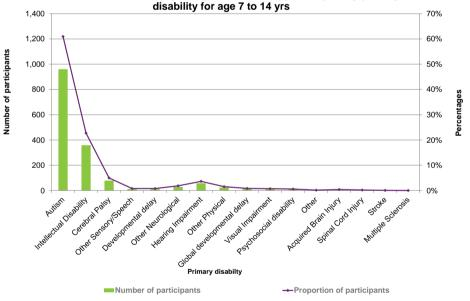
- Children gain functional, developmental and coping skills that are appropriate to their ability and circumstances / specialist services
- Children show evidence of self-determination in their everyday lives
- 3. Children participate meaningfully in family life
- 4. Children participate meaningfully in community

## 6.12 Description of key carer outcome domains

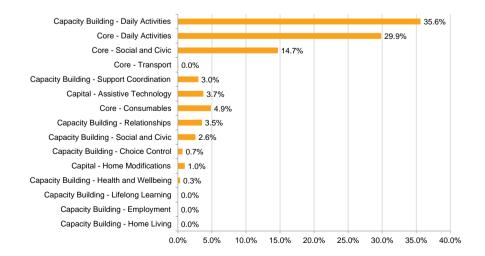
Outcome statements for families / carers of children with disability aged 7-14 years:

- 1. Families know their rights and advocate effectively for their children
- 2. Families feel supported
- Families are able to gain access to desired services, programs, and activities in their
- community
  4. Families help their children develop and learn
- 5. Families enjoy health and wellbeing

# 6.14 Distribution of active participants with an approved plan by primary



# 6.16 Total annualised committed supports for active participants with an approved plan by support category for age 7 to 14 yrs

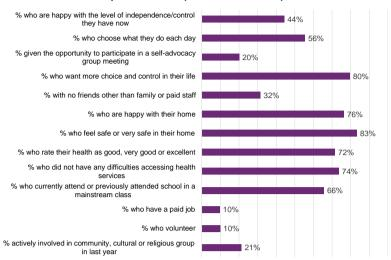




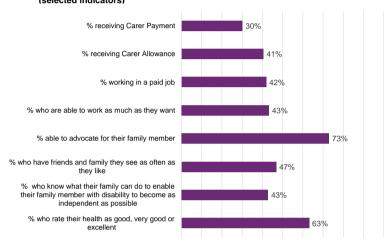
## 6. Participants and carers outcomes and support packages by participant age group

Age group: age 15 to age 24

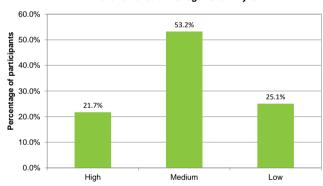
# 6.17 Participants 15 to 24 (selected indicators)



### 6.19 Family/carers of participants 15 to 24 (selected indicators)



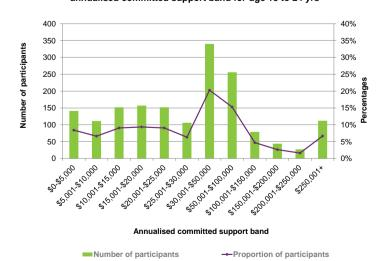
### 6.21 Distribution of active participants with an approved plan by level of function for age 15 to 24 yrs



Level of function Function level 1-5: High function/low disability Function level 6-10: Medium level function Function level 11-15: Low level of function/high disability

# Support packages

## 6.23 Distribution of active participants with an approved plan by annualised committed support band for age 15 to 24 yrs



6.18 Description of key participant outcome domains

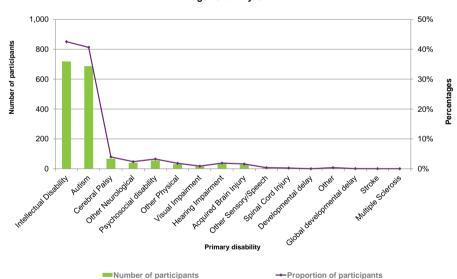


## 6.20 Description of key carer outcome domains

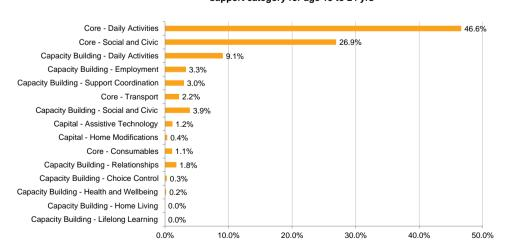
Outcome statements for families / carers of participants aged 15-24 years:

- Families know their rights and advocate effectively for their young person with disability
   Families have the support they need to care
- 3. Families are able to gain access to desired services, programs, and activities in their
- 4. Families help their young person become independent
- 5. Families enjoy health and wellbeing

6.22 Distribution of active participants with an approved plan by primary disability for age 15 to 24 yrs



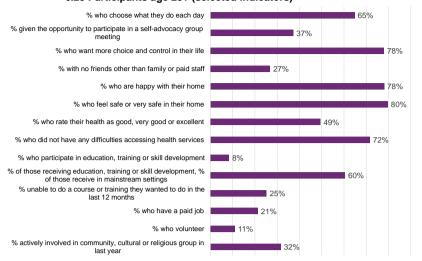
6.24 Total annualised committed supports for active participants with an approved plan by support category for age 15 to 24 yrs





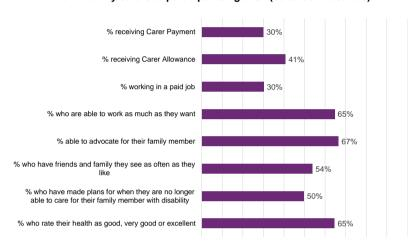
Age group: age 25+

# 6.25 Participants age 25+ (selected indicators)



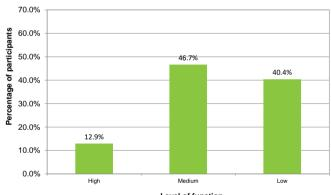
6. Participants and carers outcomes and support packages by participant age group

## 6.27 Family/carers of participants age 25+ (selected indicators)



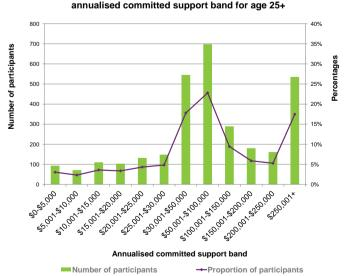
# Participant characteristics

# 6.29 Distribution of active participants with an approved plan by level of function for age 25+ yrs



Level of function
Function level 1-5: High function/low disability
Function level 6-10: Medium level function Function level 11-15: Low level of function/high disability

# 6.31 Distribution of active participants with an approved plan by



# 6.26 Description of key participant outcome domains

30 September 2019

The adult framework consists of 8 participant

- 1. Choice and control
- 2. Daily activities 3. Relationships

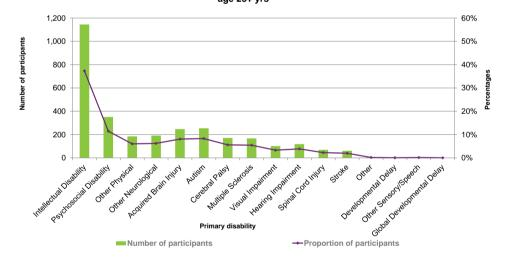
- 5. Health and wellbeing
- 6. Lifelong learning
- 7. Work
- 8. Social, community and civic participation

## 6.28 Description of key carer outcome domains

The adult framework consists of 5 family / carer

- 1. Families know their rights and advocate
- effectively for their family member with disability 2. Families have the support they need to care 3. Families are able to gain access to desired
- services, programs, and activities in their community
- 4. Families have succession plans
- 5. Families enjoy health and wellbeing

### 6.30 Distribution of active participants with an approved plan by primary disability for age 25+ yrs



### 6.32 Total annualised committed supports for active participants with an approved plan by support category for age 25+

