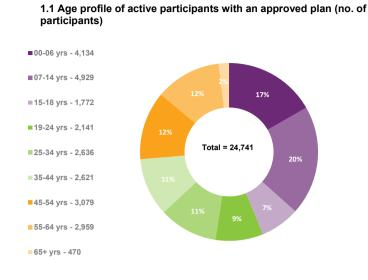
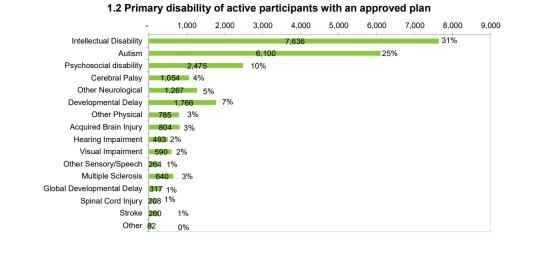


31 December 2017

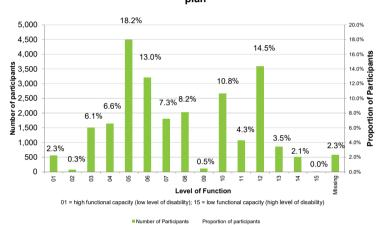
1. Participant characteristics



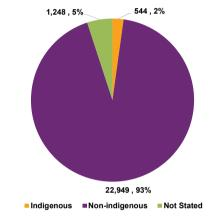


Number of participants Proportion of participants

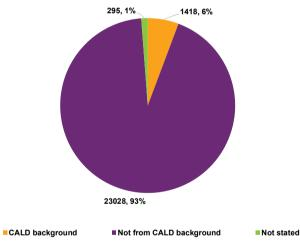
1.3 The level of function of active participants with an approved plan



1.4 Indigenous status of active participants with an approved plan

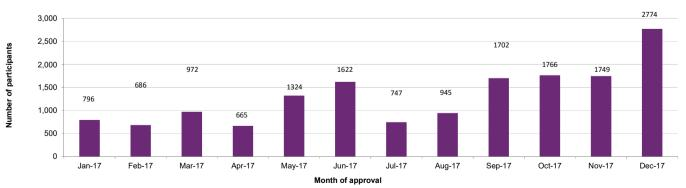


1.5 Culturally and Linguistically Diverse (CALD) status of active participants with an approved plan



2. Plan approvals

2.1 Month of initial plan approval



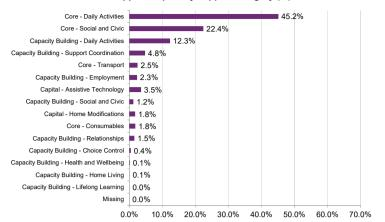
ndis

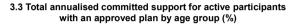
VIC Public Dashboard

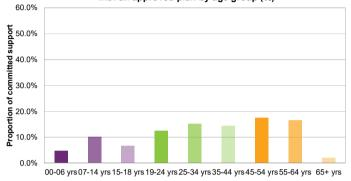
3. Total annualised committed support - most recent approved plans

\$1.4bn is included in the current plans of the 24,741 active participants.

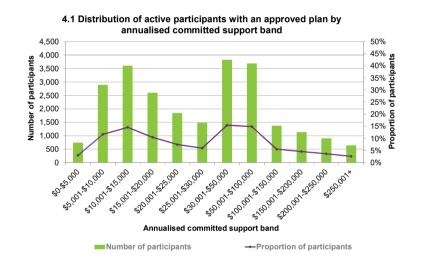
3.1 Total annualised committed support for active participants with an approved plan by support category (%)



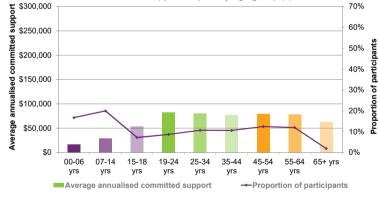




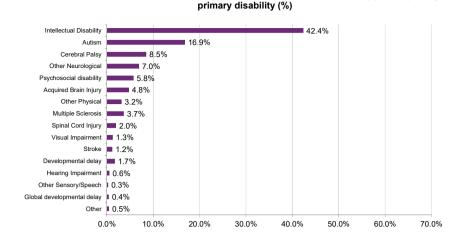
4. Average annualised committed support - most recent approved plans



4.3 Average annualised committed support for active participants with an approved plan by age group (\$)

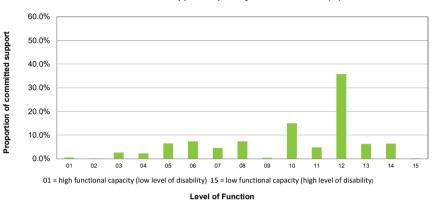


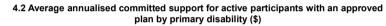
31 December 2017

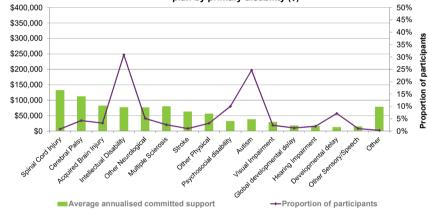


3.2 Total annualised committed support for active participants with an approved plan by

3.4 Total annualised committed support for active participants with an function score and an approved plan by level of function (%)







committed support

annualised

Average

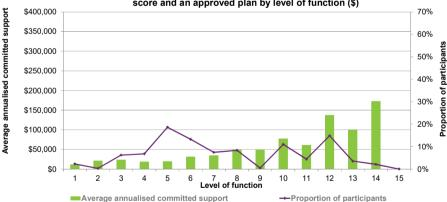
aans

mitted

com

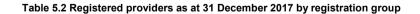
annualised

^{4.4} Average annualised committed support for active participants with a function score and an approved plan by level of function (\$)



01 = high functional capacity (low level of disability); 15 = low functional capacity (high level of disability)

5.1 Registered providers as at 31 December 2017 by entity type



		Registration
		Therapeu
		Househo
		Assist-Tr
		Early Chi
		Assist Pro
		Participat
		Innov Co
Total = 3,662	■ Organisation ■ Sole Trader	Home Mo
		Personal
2,294		Developn
		Ex Phys I
		Assist-Lif
		Behaviou
		Assist Pe
		Accommo
		Support (
		Assistive

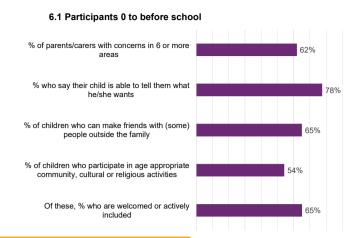
Registration Group	# Providers Registration Group		# Providers
Therapeutic Supports	1,799	Group/Centre Activities	316
Household Tasks	952	Plan Management	211
Assist-Travel/Transport	804	Community Nursing Care	456
Early Childhood Supports	313	Assistive Equip-Recreation	346
Assist Prod-Pers Care/Safety	635	Daily Tasks/Shared Living	148
Participate Community	368	Comms & Info Equipment	288
Innov Community Participation	481	Custom Prosthetics	240
Home Modification	491	Assist Access/Maintain Employ	117
Personal Mobility Equipment	504	Interpret/Translate	273
Development-Life Skills	346	Specialised Driver Training	118
Ex Phys Pers Training	342	Specialised Disability Accommodation	n 132
Assist-Life Stage, Transition	330	Hearing Equipment	124
Behaviour Support	270	Vision Equipment	110
Assist Personal Activities	318	Spec Support Employ	76
Accommodation/Tenancy	385	Vehicle modifications	88
Support Coordination	266	Specialised Hearing Services	56
Assistive Prod-Household Task	430	Hearing Services	16
Personal Activities High	305	Assistance Animals	3

ndis

6. Participants and carers outcomes and support packages by participant age group

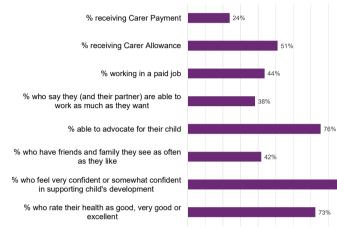
Baseline measures are collected on participants from the short-form outcomes framework (SFOF) questionnaires during the transition period. Active participants with an initial plan approved during the period 1 July 2016 to 31 December 2017 are included.

Age group: birth to end of age 6



Baseline outcomes - family

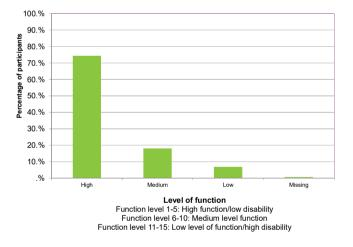
6.3 Family/carers of participants 0 to 14 (selected indicators)



Participant characteristics

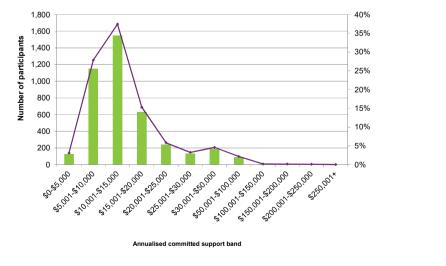
6.5 Distribution of active participants with an approved plan by level of function for age 0 - 6 yrs

85%



Support package

6.7 Distribution of active participants with an approved plan by annualised committed support band for age 0 - 6 yrs



6.2 Description of key participant outcome domains

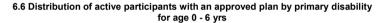
Outcome statements for children aged 0-6 years (or school entry):

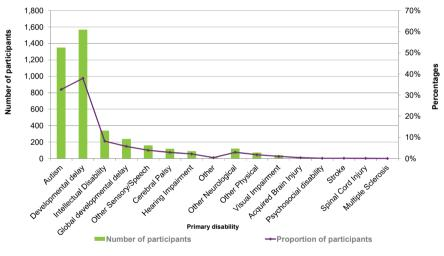
- 1. Children gain functional, developmental and coping skills that are appropriate to their ability and circumstances / specialist services
- 2. Children show evidence of self-determination in their everyday lives
- Children participate meaningfully in family life
 Children participate meaningfully in community life

6.4 Description of key carer outcome domains

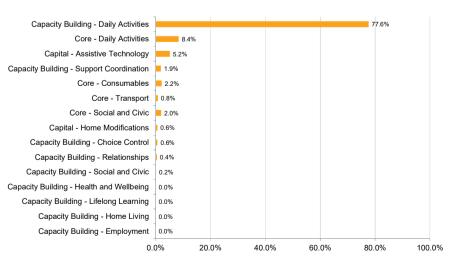
Outcome statements for families / carers of children with disability aged 0-6 years:

- 1. Families know their rights and advocate effectively for their children
- 2. Families feel supported
- Families are able to gain access to desired services, programs, and activities in their community
 Families help their children develop and learn
- 4. Families help their children develop and 5. Families enjoy health and wellbeing





6.8 Total annualised committed support for active participants with an approved plan by support category for age 0-6 yrs



Number of participants

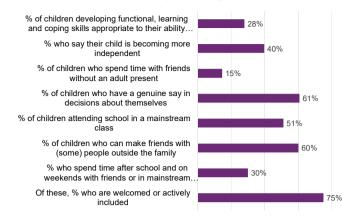
---Proportion of participants

ndis

6. Participants and carers outcomes and support packages by participant age group

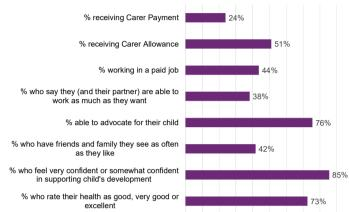
Age group: age 7 to end of age 14

6.9 Participants starting school age 7 to 14



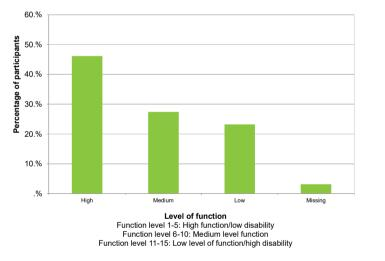
Baseline outcomes - family

6.11 Family/carers of participants starting school age 0 to 14 (selected indicators)



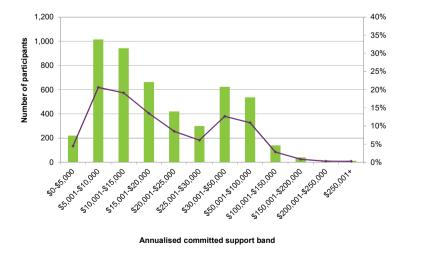
Participant characteristics

6.13 Distribution of active participants with an approved plan by level of function for age 7 to 14 yrs



Support packages

6.15 Distribution of active participants with an approved plan by annualised committed support band for age 7 to 14 yrs



6.10 Description of key participant outcome domains

Outcome statements for children aged 7 (or school entry) - 14 years:

- 1. Children gain functional, developmental and coping skills that are appropriate to their ability and circumstances / specialist services
- 2. Children show evidence of self-determination in their everyday lives
- 3. Children participate meaningfully in family life
- 4. Children participate meaningfully in community life

6.12 Description of key carer outcome domains

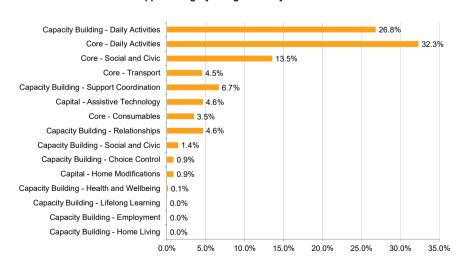
Outcome statements for families / carers of children with disability aged 7-14 years:

- 1. Families know their rights and advocate effectively for their children
- 2. Families feel supported
- Families are able to gain access to desired services, programs, and activities in their community
- Families help their children develop and learn
 Families enjoy health and wellbeing
- 6.14 Distribution of active participants with an approved plan by primary disability for age 7 to 14 yrs 3,000 80% 70% 2,500 nts 60% participa 2,000 50% fo. 40% 1,500 nber 30% Nur 1,000 20% 500 10% 0% 0 cerebral Palesy , Senson Sheed Spinal Cord minth priental delay ed Brain hind hipe scierosis JalDisability other SHOKE Other Neurologic Other Phy VISUAL IMPE PSYCT CHOY Primary disabilty

Number of participants

Proportion of participants

6.16 Total annualised committed support for active participants with an approved plan by support category for age 7 to 14 yrs



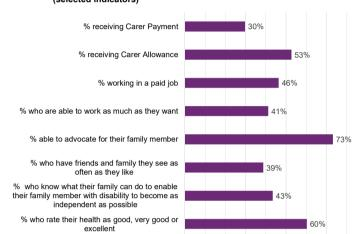
■Number of participants → Proportion of participants

6. Participants and carers outcomes and support packages by participant age group

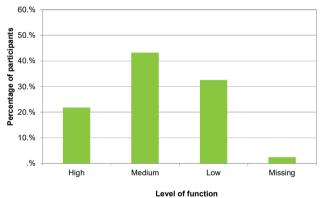
Age group: age 15 to age 24



6.19 Family/carers of participants 15 to 24 (selected indicators)



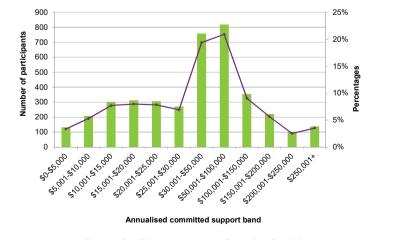
6.21 Distribution of active participants with an approved plan by level of function for age 15 to 24 yrs



Level of function Function level 1-5: High function/low disability Function level 6-10: Medium level function Function level 11-15: Low level of function/high disability

Support package

6.23 Distribution of active participants with an approved plan by annualised committed support band for age 15 to 24 yrs



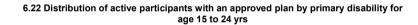
6.18 Description of key participant outcome domains

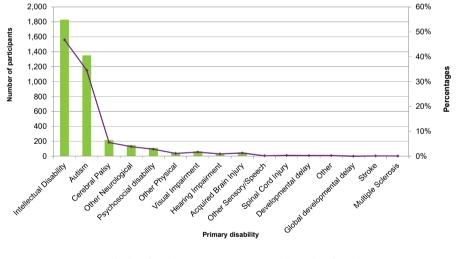
- The adult framework consists of 8 participant domains:
- 1. Choice and control 2. Daily living activities
- 3. Relationships
- 4. Home 5. Health and wellbeing
- 6. Lifelong learning
- 7. Work
- 8. Social, community and civic participation

6.20 Description of key carer outcome domains

Outcome statements for families / carers of participants aged 15-24 years:

- 1. Families know their rights and advocate effectively for their young person with disability
- 2. Families have the support they need to care 3. Families are able to gain access to desired services, programs, and activities in their
- community
- 4. Families help their young person become independent
- 5. Families enjoy health and wellbeing

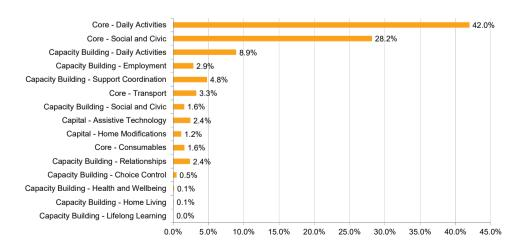




Number of participants

--Proportion of participants

6.24 Total annualised committed support for active participants with an approved plan by support category for age 15 to 24 yrs







6. Participants and carers outcomes and support packages by participant age group

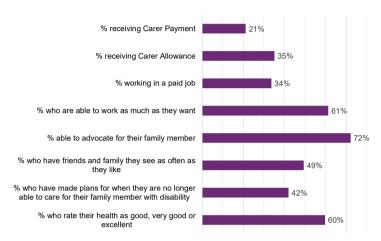
Age group: age 25+





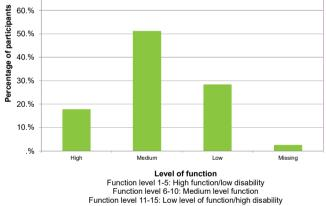
Baseline outcomes - family

6.27 Family/carers of participants age 25+ (selected indicators)



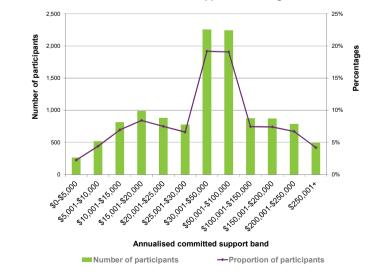
Participant characteristics

6.29 Distribution of active participants with an approved plan by level of function for age 25+ yrs 70.%





6.31 Distribution of active participants with an approved plan by annualised committed support band for age 25+





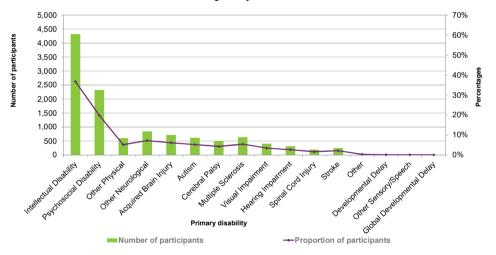


6.28 Description of key carer outcome domains

The adult framework consists of 5 family / carer domains:

- 1. Families know their rights and advocate
- effectively for their family member with disability 2. Families have the support they need to care 3. Families are able to gain access to desired
- services, programs, and activities in their
- community
- 4. Families have succession plans 5. Families enjoy health and wellbeing

6.30 Distribution of active participants with an approved plan by primary disability for age 25+ yrs



6.32 Total annualised committed support for active participants with an approved plan by support category for age 25+

