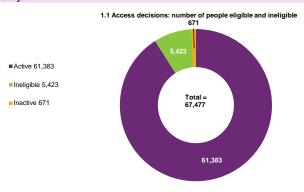


10,000

Active eligible

## 30 June 2017

#### 1. Eligibility



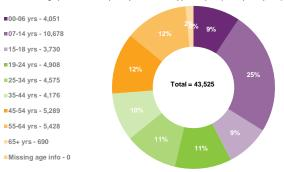
# 1.2 Active eligible participants and plan approvals 70,000 60,000 50,000 40,000 30,000 61,383 20,000 43,525

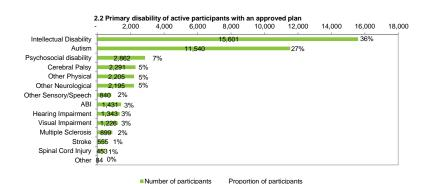
Active eligible with no approved plan

Active eligible with an approved plan

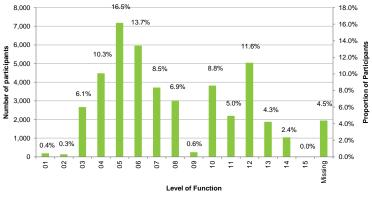
#### 2. Participant characteristics

#### 2.1 Age profile of active participants with an approved plan (no. of participants)





#### 2.3 The level of function of active participants with an approved plan

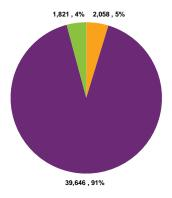


01 = high functional capacity (low level of disability); 15 = low functional capacity (high level of disability)

■ Number of Participants

Proportion of participants

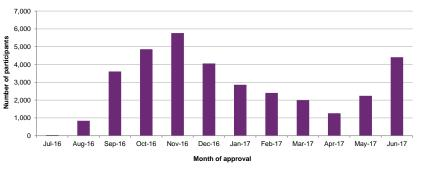
#### 2.4 Indigenous status of active participants with an approved plan



■Indigenous ■Non-indigenous ■Not Stated

#### 3. Plan Approvals

#### 3.1 Month of first plan approval for new participants





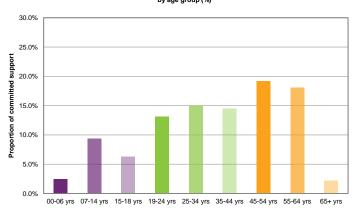
#### 4. Total annualised committed support – most recent approved plans

\$2.5b have been committed to 43,525 participants with an approved plan in their most recent plan.

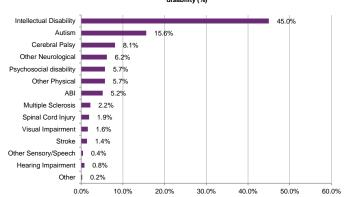
# 4.1 Total annualised committed support for active participants with an approved plan by support category (%)



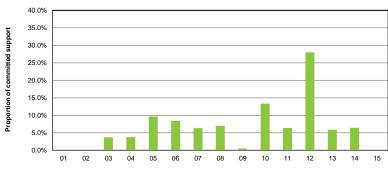
# 4.3 Total annualised committed support for active participants with an approved plan by age group (%)



# 4.2 Total annualised committed support for active participants with an approved plan by primary disability (%)



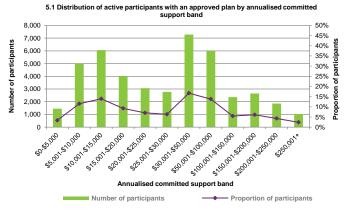
# 4.4 Total annualised committed support for active participants with a function score and an approved plan by level of function (%)

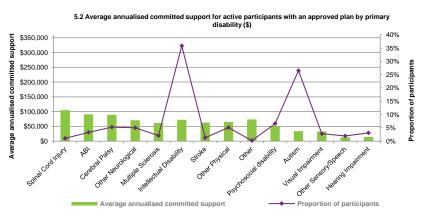


01 = high functional capacity (low level of disability); 15 = low functional capacity (high level of disability)

Level of Function

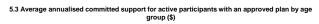
#### 5. Average annualised committed support - most recent approved plans

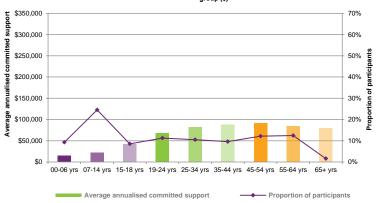




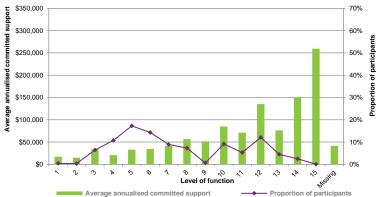


## 30 June 2017





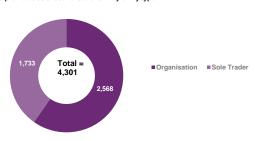
# 5.4 Average annualised committed support for active participants with an approved plan by level of function (\$)



01 = high functional capacity (low level of disability); 15 = low functional capacity (high level of disability)

#### 6. Providers

#### 6.1 Registered providers as at 30th of June 2017 by entity type



#### Table 6.2 Registered providers as at 30th of June 2017 by registration group

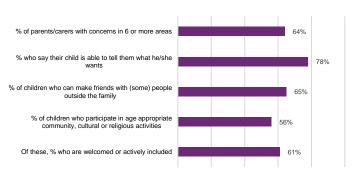
Registration Group	# Providers	Registration Group	# Providers
Therapeutic Supports	2,215	Assistive Prod-Household Task	441
Household Tasks	1,068	Plan Management	537
Assist-Travel/Transport	870	Daily Tasks/Shared Living	336
Early Childhood Supports	715	Assistive Equip-Recreation	392
Participate Community	567	Community Nursing Care	306
Assist Prod-Pers Care/Safety	665	Comms & Info Equipment	366
Development-Life Skills	547	Custom Prosthetics	327
Assist-Life Stage, Transition	475	Assist Access/Maintain Employ	267
Home Modification	565	Specialised Driver Training	195
Behaviour Support	390	Interpret/Translate	140
Assist Personal Activities	496	Hearing Equipment	133
Personal Mobility Equipment	582	Vision Equipment	144
Personal Activities High	449	Specialised Disability Accommodation	102
Group/Centre Activities	443	Spec Support Employ	109
Ex Phys Pers Training	542	Specialised Hearing Services	73
Accommodation/Tenancy	494	Vehicle modifications	96
Innov Community Participation	485	Hearing Services	17
Support Coordination	414	Assistance Animals	6

## 7. Participants and carers outcomes and support packages by participant age group

## Age group: birth to end of age 6

#### Baseline outcomes - participants

#### 7.1 Participants 0 to before school

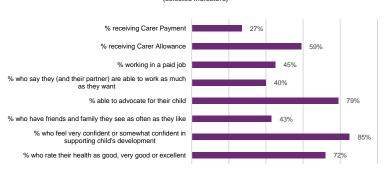


#### 7.2 Description of key participant outcome domains

Outcome statements for children aged 0-6 years (or school entry):

- Children gain functional, developmental and coping skills that are appropriate to their ability
- and circumstances / specialist services Children show evidence of self-determination in
- their everyday lives Children participate meaningfully in family life Children participate meaningfully in community

7.3 Family/carers of participants 0 to 14 (selected indicators)



#### 7.4 Description of key carer outcome domains

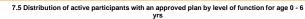
Outcome statements for families / carers of children with disability aged 0-6 years:

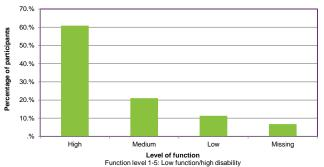
- 1. Families know their rights and advocate
- effectively for their children
  2. Families feel supported
- 3. Families are able to gain access to desired services, programs, and activities in their community
- 4. Families help their children develop and learn 5. Families enjoy health and wellbeing



#### 30 June 2017

#### Participant Characteris



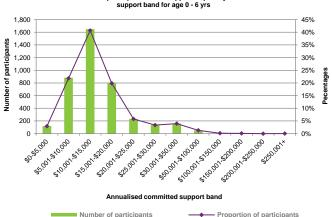


Level of function
Function level 1-5: Low function/high disability
Function level 6-10: Medium level function
Function level 11-15: high level of function/low disability

#### 7.6 Distribution of active participants with an approved plan by primary disability for age 0 - 6 yrs 1,800 70% 1,600 60% Number of participants 1,400 50% 1,200 40% 1.000 800 30% 600 Perce 20% 400 10% 200 Other Privated Spiral Cord Injury social disability Cetalital Pales Other Reprological Other Sereony Ed Primary disability

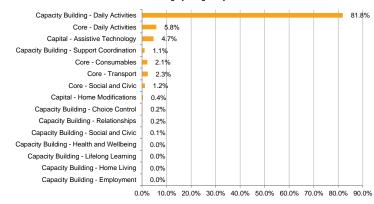
Number of participants

7.7 Distribution of active participants with an approved plan by annualised committed support band for age 0 - 6 yrs



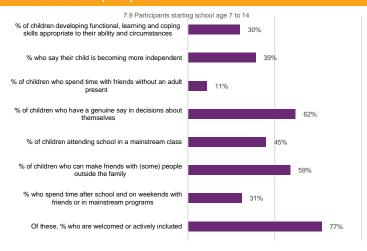
7.8 Total annualised committed support for active participants with an approved plan by support category for age 0-6 yrs

- Proportion of participants



#### Age group: age 7 to end of age 14

#### Baseline outcomes - participants



#### 7.10 Description of key participant outcome domains

Outcome statements for children aged 6 (or school entry) -15 years:

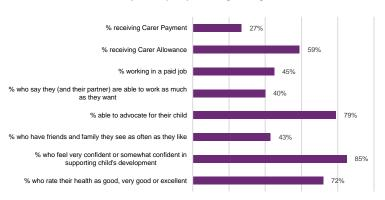
- Children gain functional, developmental and coping skills that are appropriate to their ability and circumstances / specialist services
- Children show evidence of selfdetermination in their everyday lives
- Children participate meaningfully in family
- Children participate meaningfully in community life



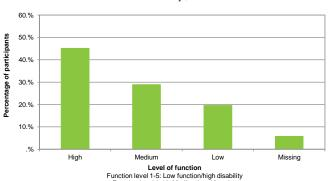




7.11 Family/carers of participants starting school age 0 to 14

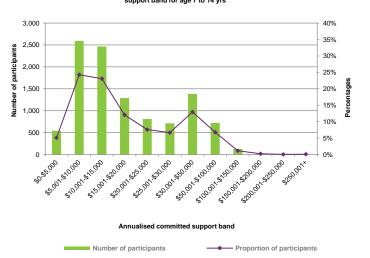


# 7.13 Distribution of active participants with an approved plan by level of function for age 7 to 14 yrs



# Level of function Function level 1-5: Low function/high disability Function level 6-10: Medium level function Function level 11-15: high level of function/low disability

# 7.15 Distribution of active participants with an approved plan by annualised committed support band for age 7 to 14 yrs

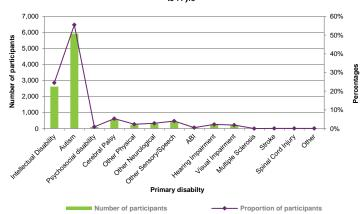


#### 7.12 Description of key carer outcome domains

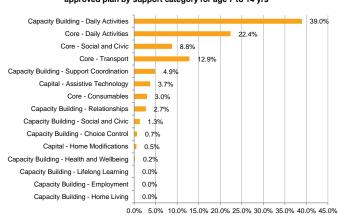
Outcome statements for families / carers of children with disability aged 6-15 years:

- 1. Families know their rights and advocate effectively for their children
- Families feel supported
- Families are able to gain access to desired services, programs, and activities in their community
- Families help their children develop and learn Families enjoy health and wellbeing

## 7.14 Distribution of active participants with an approved plan by primary disability for age 7 to 14 yrs



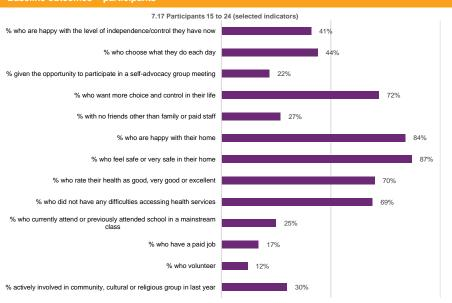
#### 7.16 Total annualised committed support for active participants with an approved plan by support category for age 7 to 14 yrs





#### Age group: age 15 to end of age 24

#### Baseline outcomes - participants



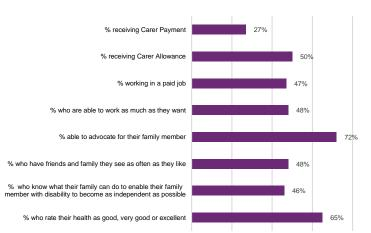
#### 7.18 Description of key participant outcome domains

The adult framework consists of 8 participant domains:

- 1. Choice and control
- 2. Daily living activities
- 3. Relationships
- 4. Home
- 5. Health and wellbeing
- 6. Lifelong learning
- 7. Work
- 8. Social, community and civic participation

#### Baseline outcomes - family

7.19 Family/carers of participants 15 to 24



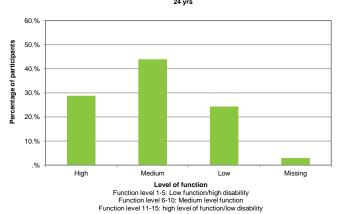
## 7.20 Description of key carer outcome domains

Outcome statements for families / carers of participants aged 15-24 years:

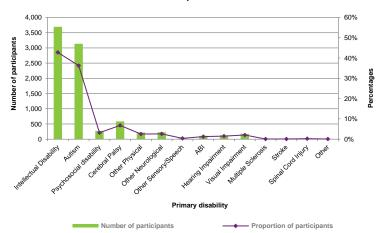
- Families know their rights and advocate effectively for their young person with disability
- disability
  2. Families have the support they need to care
- Families are able to gain access to desired services, programs, and activities in their community
- 4. Families help their young person become independent
- 5. Families enjoy health and wellbeing

#### Participant Characteristics

7.21 Distribution of active participants with an approved plan by level of function for age 15 to 24 yrs

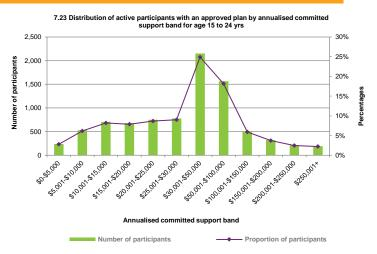


7.22 Distribution of active participants with an approved plan by primary disability for age 15 to 24 yrs

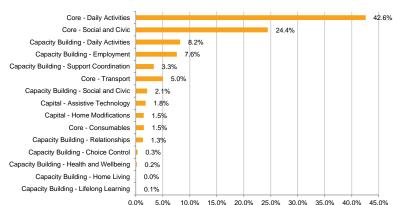




#### 30 June 2017

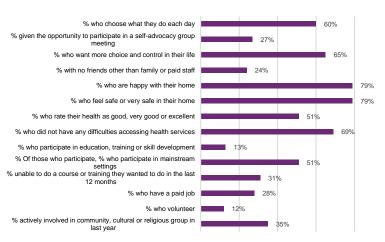


# 7.24 Total annualised committed support for active participants with an approved plan by support category for age 15 to 24 yrs



#### Age group: age 25+

7.25 Participants age 25+ (selected indicators)



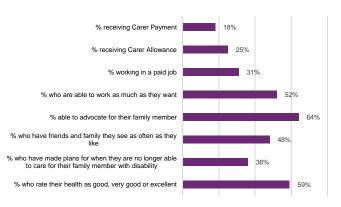
#### 7.26 Description of key participant outcome domains

The adult framework consists of 8 participant domains:

- Choice and control
- **Daily activities**
- 3. Relationships4. Home
- Health and wellbeing Lifelong learning

- 7. Work 8. Social, community and civic participation

7.27 Family/carers of participants age 25+ (selected indicators)



## 7.28 Description of key carer outcome domains

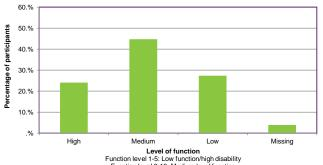
The adult framework consists of 5 family / carer domains:

- 1. Families know their rights and advocate effectively for their family member with disability
- Families have the support they need to care
- 3. Families are able to gain access to desired services, programs, and activities in their community Families have succession plans
- 5. Families enjoy health and wellbeing



## 30 June 2017

# 7.29 Distribution of active participants with an approved plan by level of function for age 25+ yrs



Level of function
Function level 1-5: Low function/high disability
Function level 6-10: Medium level function
Function level 11-15: high level of function/low disability

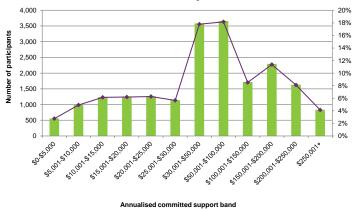
#### 8,000 60% 7.000 50% Number of participants 6,000 40% 5,000 4,000 3.000 20% 2,000 10% 1,000 Other Physical Other Neurc

Primary disability

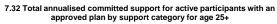
Number of participants

7.30 Distribution of active participants with an approved plan by primary disability for age 25+ yrs

7.31 Distribution of active participants with an approved plan by annualised committed support band for age 25+



Number of participants Proportion of participants



- Proportion of participants

