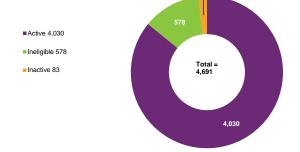


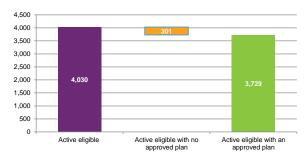
30 June 2017

1,400



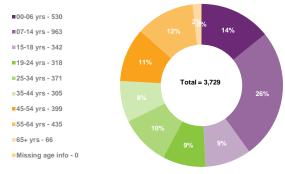


1.2 Active eligible participants and plan approvals



2. Participant characteristics

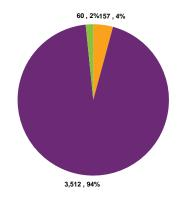
2.1 Age profile of active participants with an approved plan (no. of participants)



2.2 Primary disability of active participants with an approved plan
- 200 400 600 800 1,000 1,200 32% Intellectual Disability 1,203 Autism 32% Psychosocial disability 8% Cerebral Palsy 5% 165 4% 175 5% Other Physical Other Neurological Other Sensory/Speech ABI 78 2% 99 3% Hearing Impairment Visual Impairment 72 2% 72 2% Multiple Sclerosis 97 3% Spinal Cord Injury Other

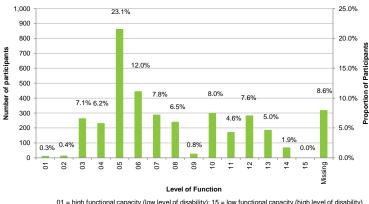
Number of participants
 Proportion of participants

2.4 Indigenous status of active participants with an approved plan



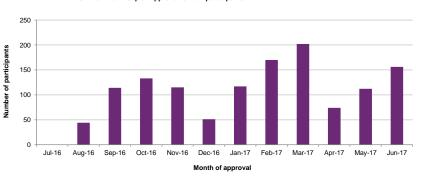
Indigenous Non-indigenous Not Stated

2.3 The level of function of active participants with an approved plan



01 = high functional capacity (low level of disability); 15 = low functional capacity (high level of disability) Number of Participants
Proportion of participants

3. Plan Approvals



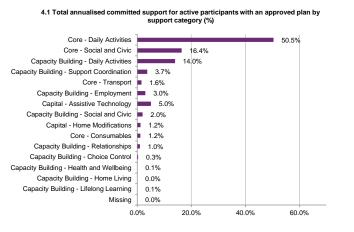
3.1 Month of first plan approval for new participants



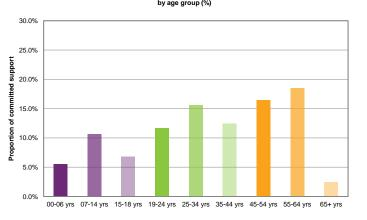
30 June 2017

4. Total annualised committed support – most recent approved plans

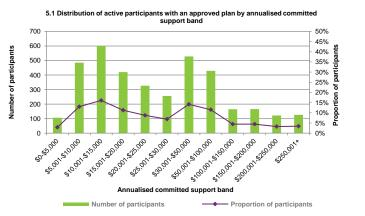
\$0.2b have been committed to 3,729 participants with an approved plan in their most recent plan.

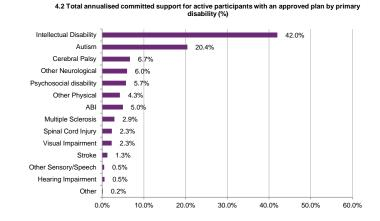


4.3 Total annualised committed support for active participants with an approved plan by age group (%)

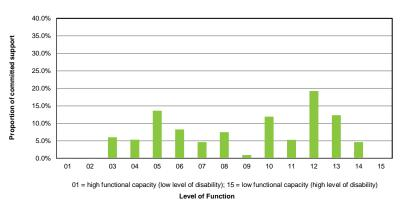


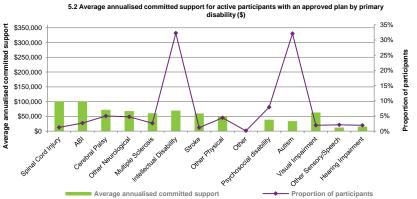
5. Average annualised committed support - most recent approved plans





4.4 Total annualised committed support for active participants with a function score and an approved plan by level of function (%)





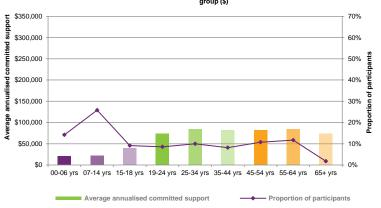


Ē

30 June 2017

ar

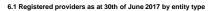
nnualised committed support for active participants with an approved plan by age group (\$)



\$350,000 70% \$300,000 60% \$250,000 50% \$200,000 40% 5 \$150,000 30% ň \$100,000 20% \$50,000 10% \$0 0% Missing 8 9 0 Level of function r ო 6 6 ~ r ŝ ~~ 5 Average annualised committed support Prop ortion of participants

01 = high functional capacity (low level of disability); 15 = low functional capacity (high level of disability)

6. Providers



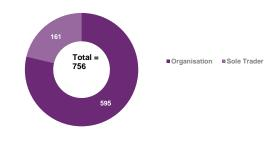
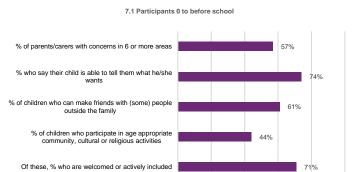



Table 6.2 Registered providers as at 30th of June 2017 by registration group

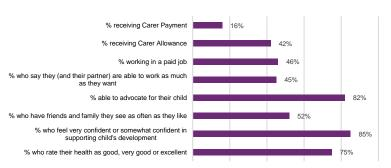
Registration Group	# Providers	Registration Group	# Providers
Therapeutic Supports	192	Assistive Prod-Household Task	100
Household Tasks	119	Plan Management	34
Assist-Travel/Transport	116	Daily Tasks/Shared Living	56
Early Childhood Supports	76	Assistive Equip-Recreation	118
Participate Community	87	Community Nursing Care	51
Assist Prod-Pers Care/Safety	206	Comms & Info Equipment	85
Development-Life Skills	79	Custom Prosthetics	71
Assist-Life Stage, Transition	73	Assist Access/Maintain Employ	49
Home Modification	96	Specialised Driver Training	53
Behaviour Support	80	Interpret/Translate	34
Assist Personal Activities	59	Hearing Equipment	42
Personal Mobility Equipment	167	Vision Equipment	44
Personal Activities High	65	Specialised Disability Accommodation	n 12
Group/Centre Activities	54	Spec Support Employ	22
Ex Phys Pers Training	65	Specialised Hearing Services	17
Accommodation/Tenancy	72	Vehicle modifications	30
Innov Community Participation	60	Hearing Services	8
Support Coordination	46	Assistance Animals	0

7. Participants and carers outcomes and support packages by participant age group

Age group: birth to end of age 6 Baseline outcomes - participants







7.2 Description of key participant outcome domains

Outcome statements for children aged 0-6 years (or school entry):

- 1. Children gain functional, developmental and coping skills that are appropriate to their ability
- and circumstances / specialist services Children show evidence of self-determination in 2.
- their everyday lives Children participate meaningfully in family life Children participate meaningfully in community 4. life

7.4 Description of key carer outcome domains

Outcome statements for families / carers of children with disability aged 0-6 years:

- 1. Families know their rights and advocate effectively for their children 2. Families feel supported
- 3. Families are able to gain access to desired services, programs, and activities in their community
- 4. Families help their children develop and learn 5. Families enjoy health and wellbeing

5.4 Average annualised committed support for active participants with an approved plan by level of function (\$)

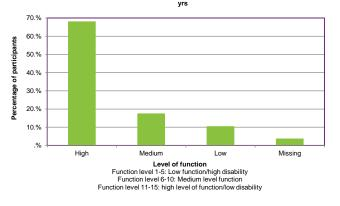
ndis

WA Public Dashboard

30 June 2017

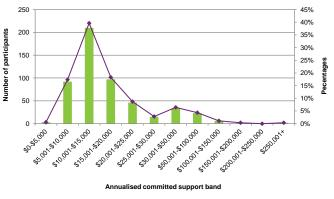
Participant Characteristics

7.5 Distribution of active participants with an approved plan by level of function for age 0 - 6 yrs

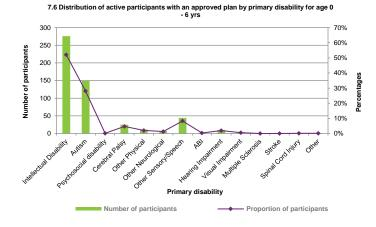


Support package

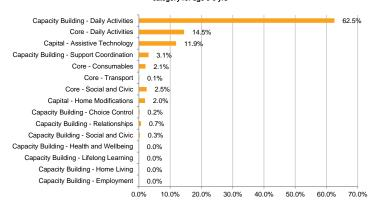
7.7 Distribution of active participants with an approved plan by annualised committed support band for age 0 - 6 yrs



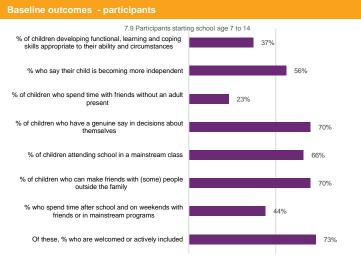
Number of participants — Proportion of participants



7.8 Total annualised committed support for active participants with an approved plan by support category for age 0-6 yrs



Age group: age 7 to end of age 14



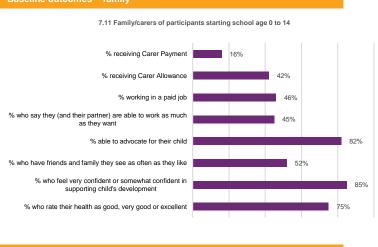
7.10 Description of key participant outcome domains

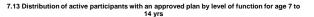
Outcome statements for children aged 6 (or school entry) -15 years:

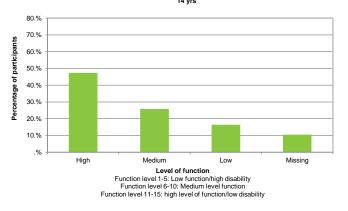
- Children gain functional, developmental and coping skills that are appropriate to their ability and circumstances / specialist services
- 2. Children show evidence of self-
- determination in their everyday lives 3. Children participate meaningfully in family
- life 4. Children participate meaningfully in community life

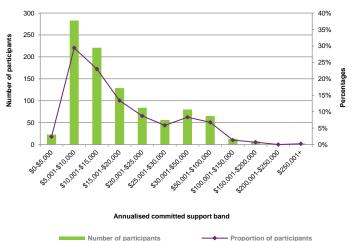


30 June 2017









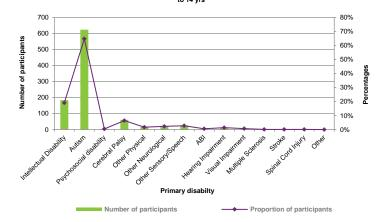
7.15 Distribution of active participants with an approved plan by annualised committed support band for age 7 to 14 yrs

7.12 Description of key carer outcome domains

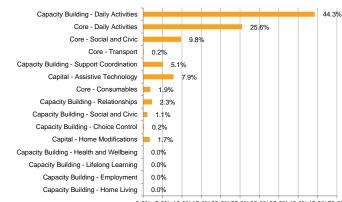
Outcome statements for families / carers of children with disability aged 6-15 years:

- 1. Families know their rights and advocate effectively for their children
- 2. Families feel supported
- Families are able to gain access to desired services, programs, and activities in their community
- Families help their children develop and learn Families enjoy health and wellbeing 4.
- 5.

7.14 Distribution of active participants with an approved plan by primary disability for age 7 to 14 yrs



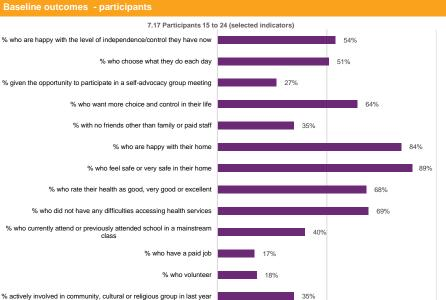
7.16 Total annualised committed support for active participants with an approved plan by support category for age 7 to 14 yrs



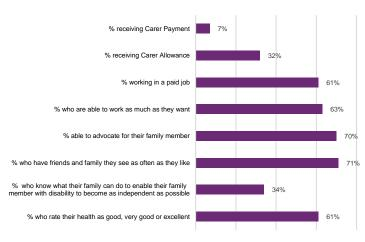
0.0% 5.0% 10.0% 15.0% 20.0% 25.0% 30.0% 35.0% 40.0% 45.0% 50.0%

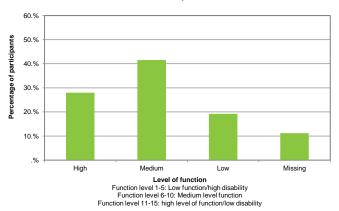


30 June 2017



7.19 Family/carers of participants 15 to 24





7.21 Distribution of active participants with an approved plan by level of function for age 15 to 24 yrs

The adult framework consists of 8 participant domains: 1. Choice and control 2. Daily living activities 3. Relationships 4. Home 5. Health and wellbeing 6. Lifelong learning 7. Work 8. Social, community and civic participation

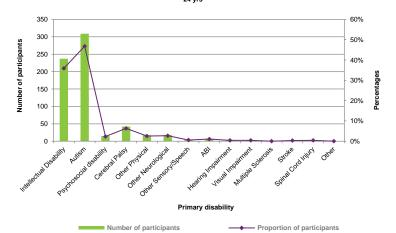
7.18 Description of key participant outcome domains

7.20 Description of key carer outcome domains

Outcome statements for families / carers of participants aged 15-24 years:

- 1. Families know their rights and advocate effectively for their young person with
- disability 2. Families have the support they need to care
- 3. Families are able to gain access to desired services, programs, and activities in their community
- 4. Families help their young person become independent
- 5. Families enjoy health and wellbeing

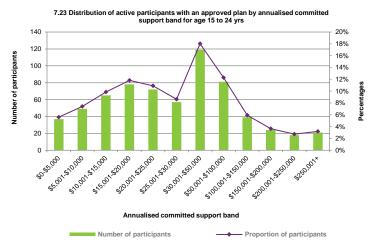
7.22 Distribution of active participants with an approved plan by primary disability for age 15 to 24 yrs



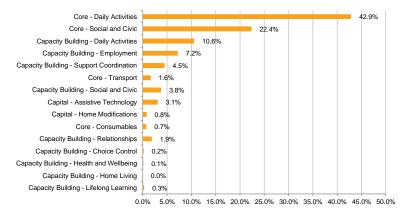


30 June 2017

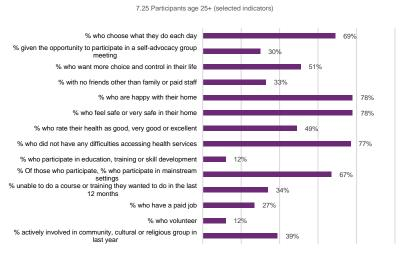
Support package



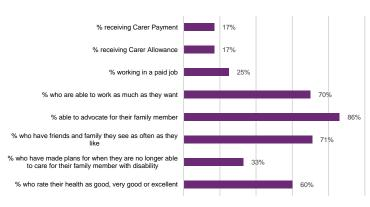
7.24 Total annualised committed support for active participants with an approved plan by support category for age 15 to 24 yrs



Age group: age 25+



7.27 Family/carers of participants age 25+ (selected indicators)



7.26 Description of key participant outcome domains

The adult framework consists of 8 participant domains: **Choice and control** 2. **Daily activities** Relationships Home Health and wellbeing Lifelong learning 5. 6. 7. Work 8. Social, community and civic participation

7.28 Description of key carer outcome domains

The adult framework consists of 5 family / carer domains:

- 1. Families know their rights and advocate effectively for their family member with disability
- 2. Families have the support they need to care
- 3. Families are able to gain access to desired services, programs, and activities in their community Families have succession plans
- 4.
- 5. Families enjoy health and wellbeing



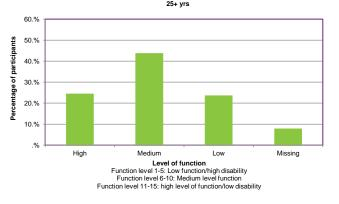
30 June 2017

ges

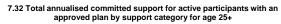
Percen

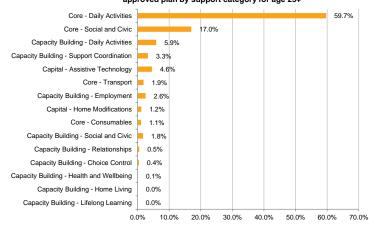
Participant Characteristics

7.29 Distribution of active participants with an approved plan by level of function for age 25+ yrs



7.30 Distribution of active participants with an approved plan by primary disability for age 25+ yrs 600 60% 500 50% Number of participants 400 40% 300 30% 200 20% 100 10% 0 Spratcord Injury 0% ocial disability Catabral Palay Other Physics other Other Weutolo Multiple Scie VISUAL IMP? Other Sensory ó% 5 Primary disability Proportion of participants Number of participants





7.31 Distribution of active participants with an approved plan by annualised committed support band for age 25+

