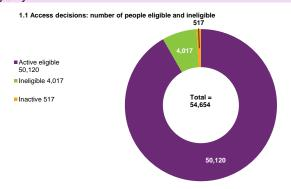
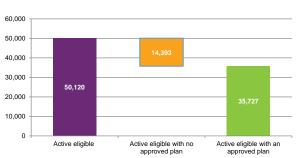


1. Eligibility

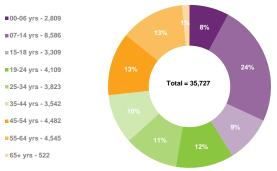


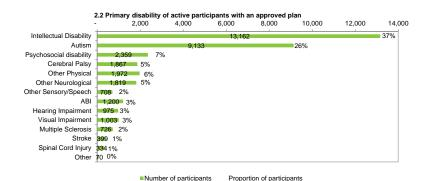
1.2 Active eligible participants and plan approvals



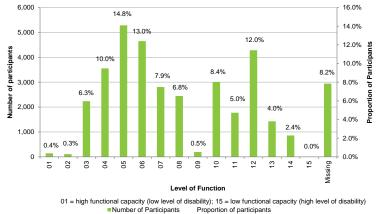
2. Participant characteristics

2.1 Age profile of active participants with an approved plan (no. of participants)

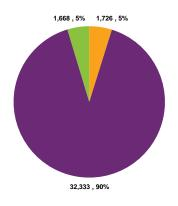




2.3 The level of function of active participants with an approved plan



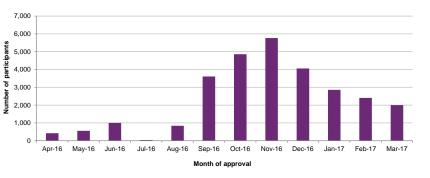
2.4 Indigenous status of active participants with an approved plan



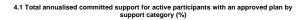
■Indigenous ■Non-indigenous ■Not Stated

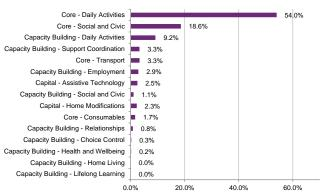
3. Plan Approvals

3.1 Month of first plan approval for new participants

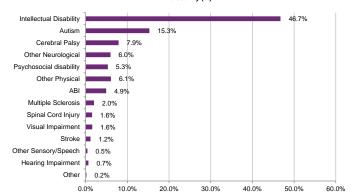


4. Total annualised committed support – most recent approved plans

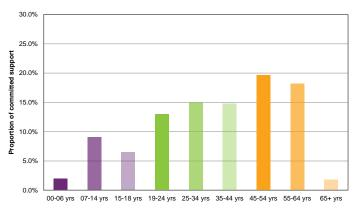




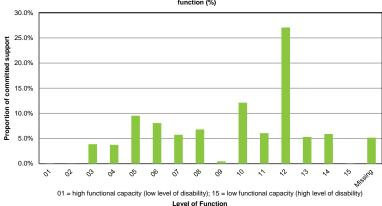
4.2 Total annualised committed support for active participants with an approved plan by primary disability (%)



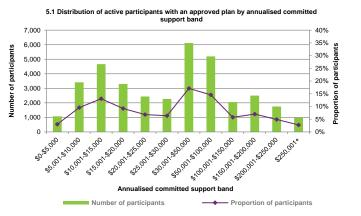
4.3 Total annualised committed support for active participants with an approved plan by age group (%)



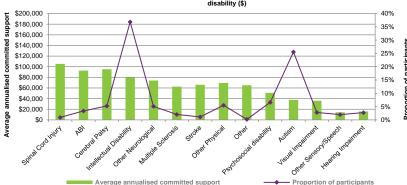
4.4 Total annualised committed support for active participants with an approved plan by level of function (%)



5. Average annualised committed support - most recent approved plans



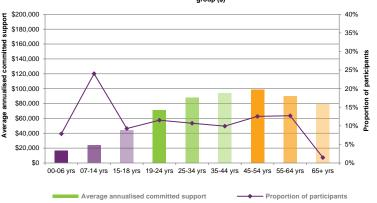
5.2 Average annualised committed support for active participants with an approved plan by primary disability (\$)



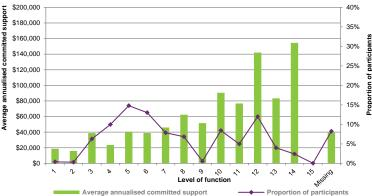


31 March 2017

Average annualised committed support for active participants with an approved plan by age group (\$)



5.4 Average annualised committed support for active participants with an approved plan by level of function (\$)



01 = high functional capacity (low level of disability); 15 = low functional capacity (high level of disability)

6. Providers

6.1 Registered providers as at 31st of March 2017 by entity type

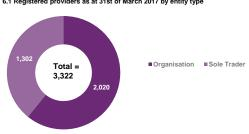


Table 6.2 Registered providers as at 31st of March 2017 by registration group

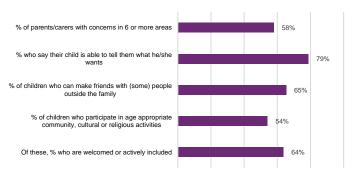
Registration Group	# Providers	Registration Group	# Providers
Therapeutic Supports	1,753	Innov Community Participation	351
Household Tasks	810	Plan Management	410
Assist-Travel/Transport	679	Assistive Prod-Household Task	328
Early Childhood Supports	583	Assistive Equip-Recreation	306
Participate Community	489	Comms & Info Equipment	290
Development-Life Skills	476	Custom Prosthetics	262
Assist Prod-Pers Care/Safety	517	Community Nursing Care	230
Assist Personal Activities	437	Assist Access/Maintain Employ	233
Assist-Life Stage, Transition	390	Specialised Driver Training	173
Behaviour Support	358	Hearing Equipment	104
Personal Activities High	396	Spec Support Employ	93
Personal Mobility Equipment	464	Vision Equipment	113
Group/Centre Activities	381	Interpret/Translate	89
Home Modification	426	Specialised Hearing Services	71
Accommodation/Tenancy	418	Vehicle modifications	71
Support Coordination	335	Hearing Services	14
Ex Phys Pers Training	412	Specialised Disability Accommodation	15
Daily Tasks/Shared Living	301	Assistance Animals	6

7. Participants and carers outcomes and support packages by participant age group

Age group: birth to end of age 6

Baseline outcomes - participants

7.1 Participants 0 to before school



7.2 Description of key participant outcome domains

Outcome statements for children aged 0-6 years (or school entry):

- Children gain functional, developmental and coping skills that are appropriate to their ability and circumstances / specialist services
- Children show evidence of self-determination in
- their everyday lives Children participate meaningfully in family life Children participate meaningfully in community

Baseline outcomes - family

7.3 Family/carers of participants 0 to 14 (selected indicators)



7.4 Description of key carer outcome domains

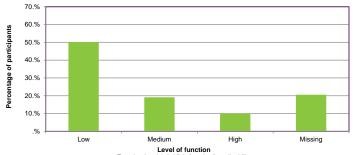
Outcome statements for families / carers of children with disability aged 0-6 years:

- 1. Families know their rights and advocate effectively for their children
- 2. Families feel supported
 3. Families are able to gain access to desired services, programs, and activities in their
- community
 4. Families help their children develop and learn
- 5. Families enjoy health and wellbeing



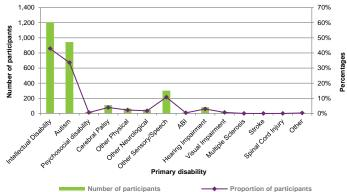
31 March 2017

7.5 Distribution of active participants with an approved plan by level of function for age 0 - 6 yrs

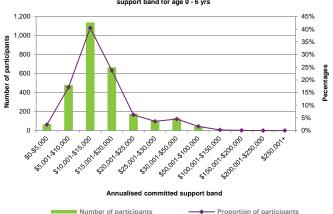


Level of function
Function level 1-5: High function/low disability
Function level 6-10: Medium level function
Function level 11-15: Low level of function/high disability

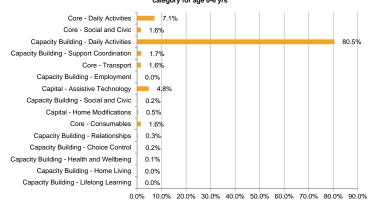
7.6 Distribution of active participants with an approved plan by primary disability for age $\boldsymbol{0}$ - 6 yrs



7.7 Distribution of active participants with an approved plan by annualised committed support band for age 0 - 6 yrs

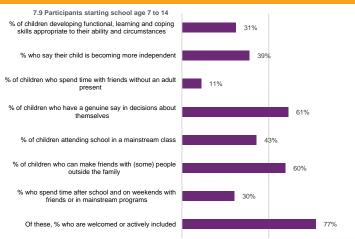


7.8 Total annualised committed support for active participants with an approved plan by support category for age 0-6 yrs



Age group: age 7 to end of age 14

Baseline outcomes - participants



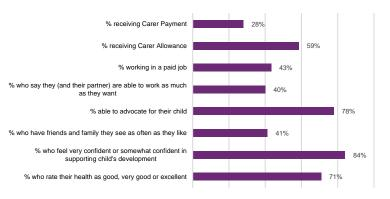
7.10 Description of key participant outcome domains

tcome statements for children aged 6 (or school entry) -15 years:

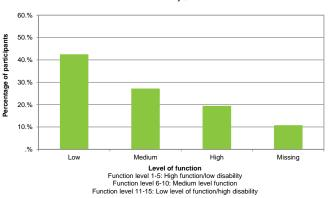
- Children gain functional, developmental and coping skills that are appropriate to their ability and circumstances / specialist services Children show evidence of self-determinat
- in their everyday lives Children participate meaningfully in family
- Children participate meaningfully in community life



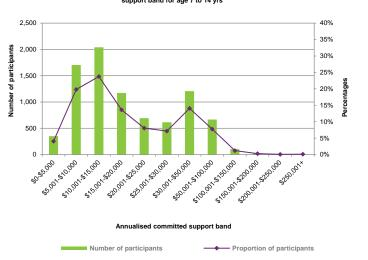
7.11 Family/carers of participants age 0 to 14



7.13 Distribution of active participants with an approved plan by level of function for age 7 to 14 yrs



7.15 Distribution of active participants with an approved plan by annualised committed support band for age 7 to 14 yrs

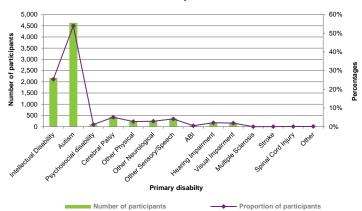


7.12 Description of key carer outcome domains

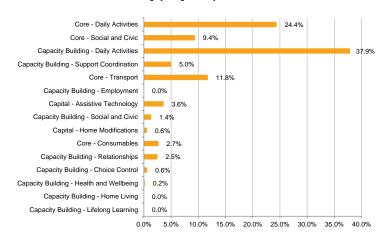
Outcome statements for families / carers of children with disability aged 6-15 years:

- 1. Families know their rights and advocate effectively for their children
- Families feel supported
 Families are able to gain access to desired services, programs, and activities in their community
- Families help their children develop and learn
- Families enjoy health and wellbeing

7.14 Distribution of active participants with an approved plan by primary disability for age 7 to 14 yrs



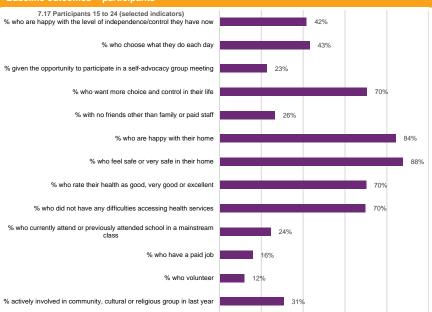
7.16 Total annualised committed support for active participants with an approved plan by support category for age 7 to 14 yrs







Age group: age 15 to end of age 24



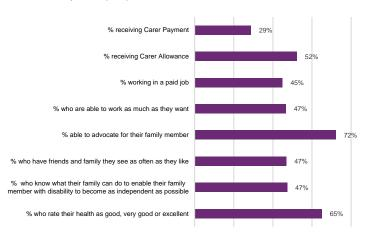
7.18 Description of key participant outcome domains

The adult framework consists of 8 participant domains:

- Choice and control
 Daily living activities
- 3. Relationships
- 4. Home
- 5. Health and wellbeing
- 6. Lifelong learning
- 7. Work
- 8. Social, community and civic participation

Baseline outcomes - family

7.19 Family/carers of participants 15 to 24



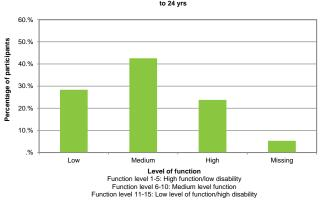
7.20 Description of key carer outcome domains

Outcome statements for families / carers of participants aged 15-24 years:

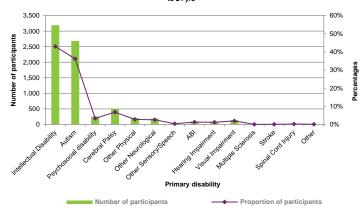
- 1. Families know their rights and advocate
- effectively for their young person with disability
 2. Families have the support they need to care
 3. Families are able to gain access to desired services, programs, and activities in their community
- 4. Families help their young person become independent
- 5. Families enjoy health and wellbeing

Participant Characteristics

7.21 Distribution of active participants with an approved plan by level of function for age 15 to 24 yrs

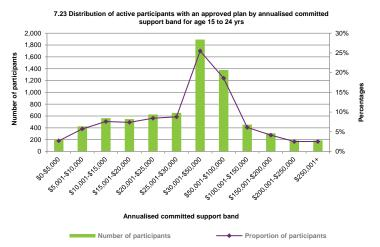


7.22 Distribution of active participants with an approved plan by primary disability for age 15 to 24 yrs

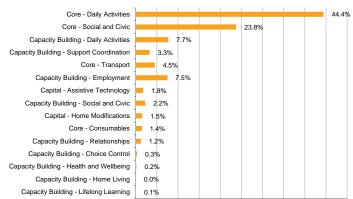




31 March 2017



7.24 Total annualised committed support for active participants with an approved plan by support category for age 15 to 24 yrs

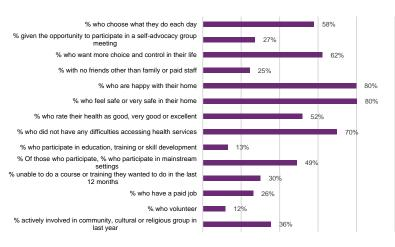


0.0% 5.0% 10.0% 15.0% 20.0% 25.0% 30.0% 35.0% 40.0% 45.0% 50.0%

Age group: age 25+

Baseline outcomes - participants

7.25 Participants age 25+ (selected indicators)



7.26 Description of key participant outcome domains

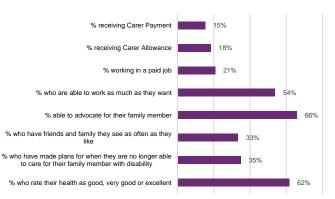
The adult framework consists of 8 participant

- Choice and control
- Daily activities Relationships Home

- 2. Daily activities
 3. Relationships
 4. Home
 5. Health and wellbeing
 6. Lifelong learning
 7. Work
 8. Social, community and civic participation

Baseline outcomes - family

7.27 Family/carers of participants age 25+ (selected indicators)



7.28 Description of key carer outcome domains

The adult framework consists of 5 family / carer domains:

- milies know their rights and advocate effectively for
- their family member with disability Families have the support they need to care Families are able to gain access to desired services, programs, and activities in their community
- Families have succession plans Families enjoy health and wellbeing



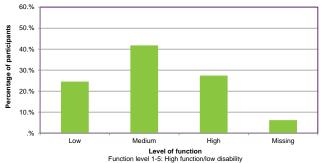
7,000

31 March 2017

60%

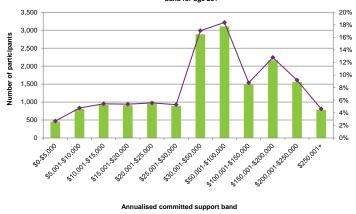
50%

7.29 Distribution of active participants with an approved plan by level of function for age 25+ yrs



Level of function
Function level 1-5: High function/low disability
Function level 6-10: Medium level function
Function level 11-15: Low level of function/high disability

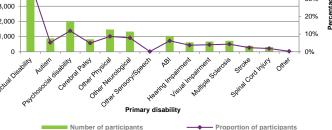
7.31 Distribution of active participants with an approved plan by annualised committed support band for age 25+



Number of participants

Number of participants 40% 4,000 3,000 20% 2,000

7.30 Distribution of active participants with an approved plan by primary disability for age $25+\ yrs$



7.32 Total annualised committed support for active participants with an approved plan by support category for age 25+

