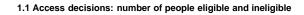
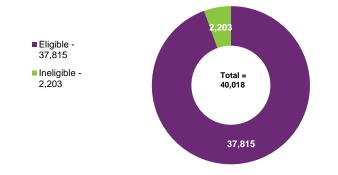
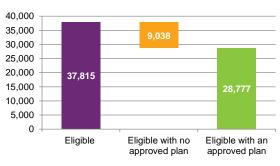


31 December 2016

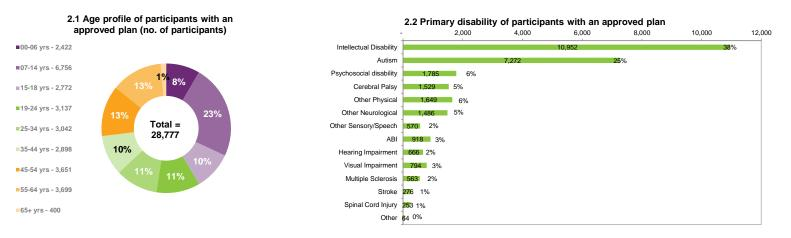




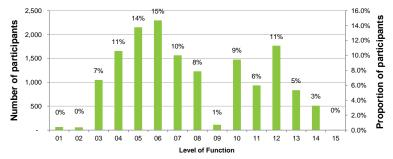
1.2 Eligible participants and plan approvals



2. Participant characteristics

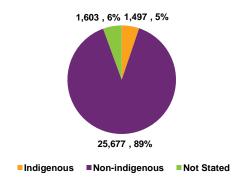


2.3 The level of function of participants with an approved plan

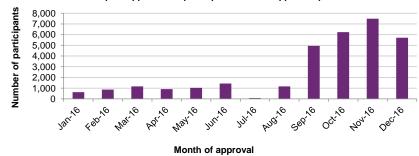


01 = high functional capacity (low level of disability); 15 = low functional capacity (high level of disability)

2.4 Indigenous status of participants with an approved plan



3. Plan Approvals



3.1 Month of first plan approval for participants with an approved plan

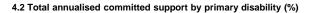


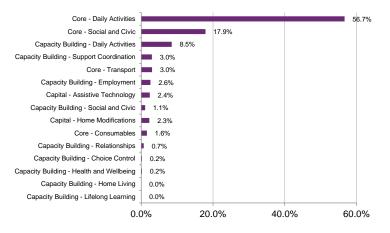
31 December 2016

4. Total annualised committed support – most recent approved plans

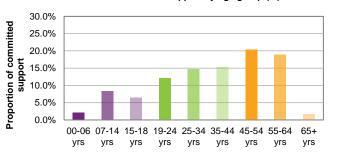
\$1.9b have been committed to 28,777 participants with an approved plan in their most recent plan.

4.1 Total annualised committed support by support category (%)





4.3 Total annualised committed support by age group (%)



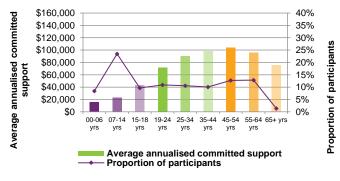
5. Average annualised committed support - most recent approved plans

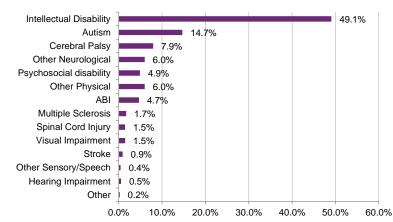
5.1 Distribution of participants by annualised committed

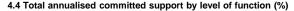
support band 5.000 40% 35% 30% 25% 20% 15% 10% 5% 0% of participants 4,000 Proportion of participants 3,000 2,000 1.000 515015000 525-00^{1,530,00} 5-100.01.510.00 529.00^{1,525,00} 530.01550.00 550.01.500.00 5180015200.00 500.001,550,000 0 \$5.01.510.00 1, 50,001,515,000 50-55.00 \$250,001× Number Annualised committed support band

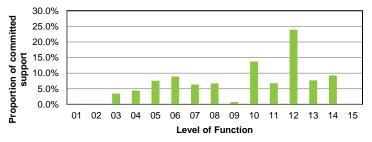
Number of participants - Proportion of participants

5.3 Average annualised committed support by age group (\$)



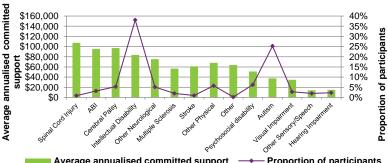






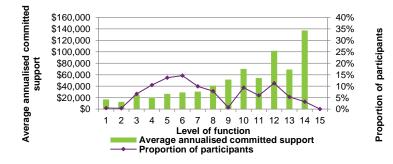
01 = high functional capacity (low level of disability); 15 = low functional capacity (high level of disability)

5.2 Average annualised committed support by primary disability (\$)



Average annualised committed support - Proportion of participants

5.4 Average annualised committed support by level of function (\$)



01 = high functional capacity (low level of disability); 15 = low functional capacity (high level of disability)



NSW Public Dashboard

31 December 2016

6.1 Registered providers by entity type

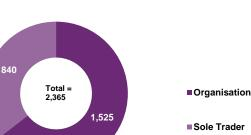
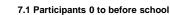


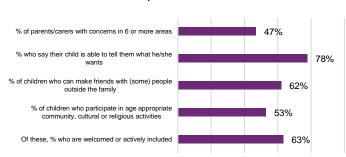
Table 6.2 Registered providers by registration group

Registration Group	# Providers Registration Group #		# Providers
Therapeutic Supports	1,219	Plan Management	304
Household Tasks	609	Assistive Prod-Household Task	221
Assist-Travel/Transport	524	Assist Access/Maintain Employ	205
Early Childhood Supports	428	Assistive Equip-Recreation	205
Participate Community	432	Custom Prosthetics	177
Development-Life Skills	427	Innov Community Participation	197
Assist Prod-Pers Care/Safety	375	Comms & Info Equipment	192
Assist Personal Activities	391	Community Nursing Care	173
Assist-Life Stage, Transition	345	Specialised Driver Training	141
Behaviour Support	327	Hearing Equipment	78
Personal Activities High	362	Spec Support Employ	80
Group/Centre Activities	346	Specialised Hearing Services	74
Personal Mobility Equipment	317	Vision Equipment	80
Accommodation/Tenancy	347	Interpret/Translate	55
Home Modification	289	Vehicle modifications	46
Daily Tasks/Shared Living	275	Hearing Services	12
Support Coordination	286	Specialised Disability Accommodation	12
Ex Phys Pers Training	279	Assistance Animals	7

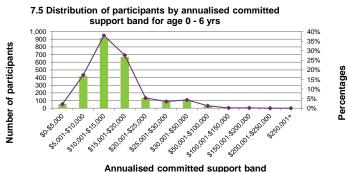
7. Participants and carers outcomes and support packages by participant age group

Age group: birth to end of age 6











7.2 Description of key participant outcome domains

Outcome statements for children aged 0-6 years (or school entry):

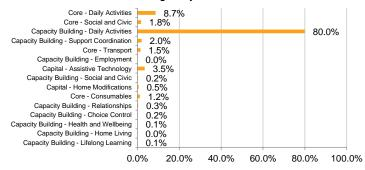
- 1. Children gain functional, developmental and coping skills that are appropriate to their ability and circumstances / specialist services
- Children show evidence of self-determination in 2. their everyday lives
- Children participate meaningfully in family life Children participate meaningfully in community 3.
- 4. life

7.4 Description of key carer outcome domains

Outcome statements for families / carers of children with disability aged 0-6 years:

- 1. Families know their rights and advocate effectively for their children
- 2. Families feel supported
- 3. Families are able to gain access to desired services, programs, and activities in their community
- 4. Families help their children develop and learn
- 5. Families enjoy health and wellbeing

7.6 Total annualised committed support by support category for age 0-6 yrs



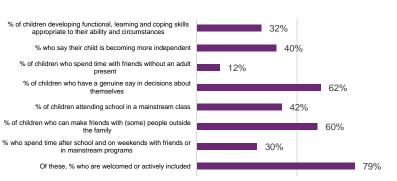


NSW Public Dashboard

31 December 2016

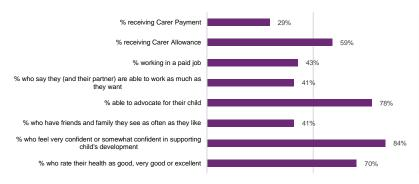
Age group: age 7 to end of age 14

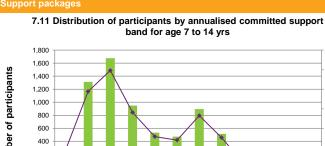
7.7 Participants starting school age 7 to 14



Baseline outcomes - family

7.9 Family/carers of participants starting school age 0 to 14

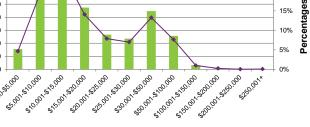




200

0

40.55.00



30%

25%

20%

15%



----- Proportion of participants Number of participants

7.8 Description of key participant outcome domains

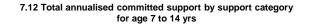
Outcome statements for children aged 6 (or school entry) -15 years:

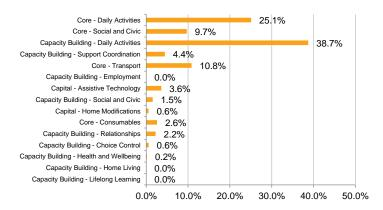
- 1. Children gain functional, developmental and coping skills that are appropriate to their ability and circumstances / specialist services
- 2. Children show evidence of self-determination in their everyday lives
- Children participate meaningfully in family life 3 Children participate meaningfully in 4.
- community life

7.10 Description of key carer outcome domains

Outcome statements for families / carers of children with disability aged 6-15 years:

- Families know their rights and advocate 1. effectively for their children
- Families feel supported 2.
- 3. Families are able to gain access to desired services, programs, and activities in their community
- Families help their children develop and learn
- Families enjoy health and wellbeing 5.



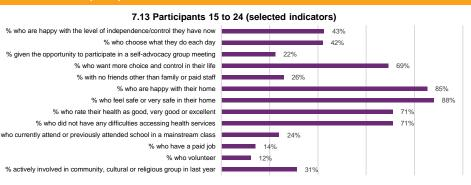




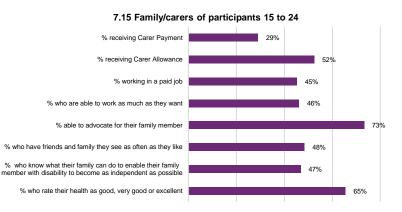
NSW Public Dashboard

31 December 2016

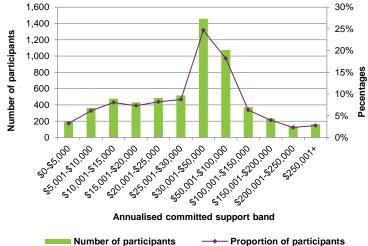
Baseline outcomes - participants



line outcomes - family



7.17 Distribution of participants by annualised committed support band for age 15 to 24 yrs



Number of participants

7.14 Description of key participant outcome domains



7.16 Description of key carer outcome domains



- 1. Families know their rights and advocate effectively for their young person with disability
- 2. Families have the support they need to care 3. Families are able to gain access to desired
- services, programs, and activities in their community
- 4. Families help their young person become independent

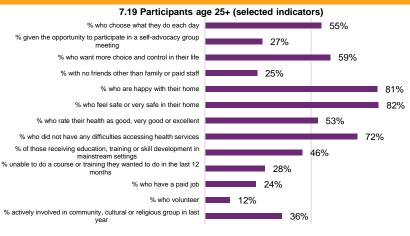
7.18 Total annualised committed support by support category for age 15 to 24 yrs



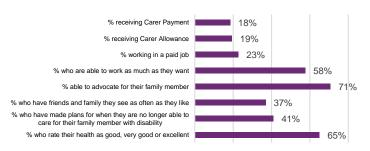


31 December 2016

Age group: age 25+

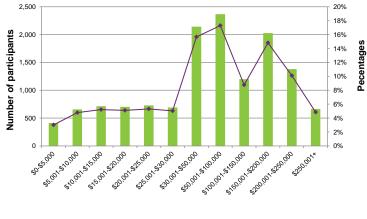


7.21 Family/carers of participants age 25+ (selected indicators)



upport packag

7.23 Distribution of participants by annualised committed support band for age 25+



Annualised committed support band

Number of participants

----- Proportion of participants

7.20 Description of key participant outcome domains

1. Ch					
	oice and cor	ntrol			
2. Da	ly activities				
3. Re	ationships				
4. Ho	me .				
5. He	alth and well	being			
6. Life	elong learnir	ng			
7. Wo	rk				
8. So	cial, commu	nity and	civic par	rticipation	

7.22 Description of key carer outcome domains

The adult framework consists of 5 family / carer domains: 1. Families know their rights and advocate effectively for their family member with disability 2. Families have the support they need to care 3. Families are able to gain access to desired services, programs, and activities in their community 4. Families have succession plans 5. Families enjoy health and wellbeing

7.24 Total annualised committed support by support category for age 25+

Core - Daily Activities	1 1	1 1 1	64.6%
· · ·	-		04.0%
Core - Social and Civic		17.9%	
Capacity Building - Daily Activities	3.2%		
Capacity Building - Support Coordination	2.8%		
Core - Transport	1.8%		
Capacity Building - Employment	1.7%		
Capital - Assistive Technology	2.4%		
Capacity Building - Social and Civic	0.7%		
Capital - Home Modifications	2.7%		
Core - Consumables	1.5%		
Capacity Building - Relationships	0.4%		
Capacity Building - Choice Control	0.1%		
Capacity Building - Health and Wellbeing	0.2%		
Capacity Building - Home Living	0.0%		
Capacity Building - Lifelong Learning	0.0%		
0.	0% 10.0% 2	0.0% 30.0% 40.0%	50.0% 60.0% 70.0%